

2015 Sun Devil Baseba



Five -Time NCAA Champions (1965, 1967, 1969, 1977, 1981)

ASU Media Relations (O) 480-965-6594 (C) 503-341-7677

Baseball Contact: Thomas Lenneberg E-Mail: Thomas.Lenneberg@asu.edu

Website: www.TheSunDevils.com

2015 Record 29-15 **Home Record:** 21-8 Away/Neutral Record: 8-7 Pac-12: 14-7**Head Coach:** Tracy Smith (1st Season)

2015 Schedule & Results

DATE	OPPONENT	RESULT/TIME
Feb. 13	#5 Oklahoma State	W, 4-3 (10)
Feb. 14	#5 Oklahoma State	W, 5-3
Feb. 15	#5 Oklahoma State	L, 8-9
Feb. 18	Oklahoma	W, 7-4
Feb. 20	#1 TCU	L, 0-3
Feb. 21	#1 TCU	W, 7-6
Feb. 22	#1 TCU	L, 2-3
Feb. 26	Cal State Bakersfield^	W, 5-4
Feb. 27	Cal State Bakersfield^ (1	
Feb. 27	Purdue^ (2)	W, 15-5
Feb. 28	Gonzaga^	W, 5-2
March 3	at Arizona Diamondbac	
111111111	Salt River Fields at Talki	
March 6	Long Beach State	W, 6-4
March 7	Long Beach State	L, 2-4
March 8	Long Beach State	W, 9-3
March 11	UNLV	W, 5-4
March 13		L, 0-1
March 14	#24 Oregon State*	W, 4-3
	#24 Oregon State*+	
March 15	#24 Oregon State*+	W, 7-4
March 18	New Mexico	W, 4-3
March 20	at #15 Oregon*	W, 7-6 (10)
March 21	at #15 Oregon*	W, 2-1
March. 22	at #15 Oregon*	L, 1-5
March 27	Stanford*	W, 7-6
March 28	Stanford*	W, 6-3
March 29	Stanford*	W, 14-6
March 31	New Mexico State	W, 7-3
April 2	at Utah*+	W, 5-3 (12)
April 3	at Utah*+	L, 5-6
April 4	at Utah*+	W, 6-5 (10)
April 7	at UNLV	L, 6-7
April 11	#24 Arizona*#	W, 5-4
April 12	#24 Arizona*+	W, 13-7
April 13	Arizona*+	L, 2-7
April 17	at Washington*+	L, 7-9
April 18	at Washington*+	W, 4-3
April 19	at Washington*+	W, 6-5 (10)
April 22	at Arizona+	W, 6-5
April 24	Tennessee Tech	W, 6-5 W, 6-3
April 25	Tennessee Tech	L. 4-7
April 26	Tennessee Tech	L, 4-7 W, 16-4
April 28	at Arizona+	L, 6-17
May 1	at Cal*	W, 5-3
May 2	at Cal*	L, 4-5
May 3	at Cal*	L, 6-8
May 8	UCLA*	6:30 PM
May 9	UCLA*	6:30 PM
May 10	UCLA*	12:30 PM
May 12	at New Mexico	7 PM
May 14	Washington State*+	7 PM
May 15		4 PM
May 16	Washington State*+	7 PM
	Washington State*+	6:30 PM
May 19	Abilene Christian at USC*+	7 PM
May 22		
May 23	at USC*+ at USC*+	4 PM
May 24	ai USC. +	3 PM

*Pac-12 Game; ^ - 2015 Phoenix Muni Classic

+ - Televised on Pac-12 Networks; # - Televised on ESPNU

In The Polls

RPI: 28 Baseball America: 9 Collegiate Baseball: 10 D1Baseball.com: 11 USA Today/Coaches: 13 NCBWA: 16

May 8-10

Friday, May 8 - 6:30 p.m. (PT) No. 2 UCLA at No. 9 ASU, Phoenix Muni

Saturday, May 9 - 6:30 p.m. (PT) No. 2 UCLA at No. 9 ASU, Phoenix Muni

Sunday, May 10 - 12:30 p.m. (PT) No. 2 UCLA at No. 9 ASU, Phoenix Muni

Interact

Watch:

www.thesundevils.com

NBC Sports Radio AM 1060

Stats:

www.thesundevils.com

No. 2 UCLA (34-11, 16-5) at No. 9Arizona State (29-15, 14-7)

Against The Bruins

ASU leads the all-time series, 116-68, and has won the past two three-game series', including one at home and one on the road. ASU doppred the series opener in 2014, 3-7, but came back to win the next two, 8-5 and 6-5, including the series finale in 10 innings. ASU is 11-4 in series' against UCLA with three sweeps since 2000.

Comeback Devils

ASU has six wins this season when trailing after six innings, including a pair of wins over Oregon State, one over Oklahoma State, one over Oklahoma, one over Stanford and one over Utah. ASU has also overcome early deficits of at least three runs (within first three innings) six times (vs Oklahoma, vs TCU, vs Purdue, vs Oregon State, at Oregon, at Arizona.) Conversely, ASU is 21-5 when leading after six innings, including 21-2 when leading through eight innings.

Two-Out Rally Towels

In seven games this season the Devils have used a two-out rally in an inning to either break a tie or overcome a deficit. In addition, they have driven the game-winning run with two outs seven times

Vs Oklahoma, 2/18 - Scored four runs with two outs in the seventh inning to overcome a 4-2 deficit

Vs Purdue, 2/28 - Scored five runs with two outs in the fifth inning to break open a 5-5 tie

Vs UNLV, 3/11 - Scored four runs with two outs in the fifth inning to overcome a 3-1 deficit

At Oregon, 3/20 - Scored three runs with two outs in the fifth inning to overcome a 4-1 deficit Vs Stanford, 3/27 - Scored two runs with two outs in the ninth inning to overcome a 6-5 deficit

At Utah, 4/4 - Scored two runs with two outs in the ninth inning to erase a 5-3 deficit, won in 10 innings

At Washington, 4/18 - Scored one run with two outs in the seventh inning to break a 3-3 tie

Free (And Close) Baseball

The Sun Devils have five extra-innings wins and five walk-off wins this season, and have gone 14-6 in 20 one-run games this season, including 8-3 in Pac-12 play. In addition, they have driven in the game-winning run in the 8th inning or later 13 times, and all but nine of ASU's games have been decided by three runs or less. ASU went 4-3 in seven extra-innings games and 7-9 in 16 one-run games in 2014.

Projected Pitchers								
FRI	Pitcher	W-L	APP	GS	ERA	IP	so	<u>BB</u>
	UCLA - RHP James Kaprielian	8-4	12	12	2.35	76.2	91	22
	ASU - RHP Seth Martinez	2-0	12	11	3.41	60.2	47	20
SAT	Pitcher	W-L	APP	GS	ERA	IP	SO	BB
	UCLA - LHP Grant Watson	7-4	12	12	1.90	71.0	46	17
	ASU - LHP Ryan Kellogg	7-1	12	12	3.76	83.2	60	16
SUN	Pitcher	W-L	APP	GS	ERA	IP	SO	BB
~ ~ ~ ~	UCLA - RHP Griffin Canning	7-1	15	11	2.97	63.2	66	6
	ASU - LHP Brett Lilek	3-2	12	12	3.97	56.2	44	28

Join the conversation all season #PHXMuni

Twitter: @ASU Baseball | Facebook: Sun Devil Baseball | Instagram: ASU Baseball

Five -Time NCAA Champions (1965, 1967, 1969, 1977, 1981) 🖞 22 College World Series Appearances 🖞 21 Conference Championships

🔰 14 National Players of the Year 🖞 8 College Baseball Hall of Fame Members

400 Major League Baseball Draft Picks 🔰 102 Major Leaguers 💥 49 Major League Baseball First-Round Draft Picks

Head Coach Tracy <u>Smith</u>

Tracy Smith was hired as the fifth head baseball coach in program history on June 24, 2014.

Smith earned National Coach of the Year honors and was a unanimous choice for Big Ten Coach of the Year after he led IU to the school's only College World Series appearance in 2013. The following season in 2014, Smith led the Hoosiers to the No. 4 national seed in the NCAA Tournament, the first national seed in Big Ten baseball

He tallied more than 40 wins in each of the past two seasons at IU and led the Hoosiers to consecutive Big Ten Conference Championships for the first time in school history. IU won the Big Ten regular season and B1G Tournament title in 2013, marking the school's first regular season conference championship since 1949 and the first outright crown since 1932, and advanced to the 2013 College World Series, which ended the Big Ten's 29-year CWS absence.

Smith has established a reputation of evaluating and developing talent as more than 40 student-athletes since 2000 improved their stock in the Major League Baseball Draft under Smith's tutelage, including four who became first-round draft picks after going undrafted

out of high school.

In 18 total years as a head coach, Smith has seen 54 of his players selected in the MLB Draft, including 22 in the first 10 rounds. He has mentored 24 Major League in the MLB Draft in the most of the seasons, including the most of the seasons. Baseball draft picks over the past six seasons, including the fourth overall pick in the 2014 Major League Baseball June Amateur Draft (Kyle Schwarber) and three first-round selections in the 2009 MLB June Draft (Eric Arnett, Josh Phegley, Matt Bashore).

In nine years at the helm of Miami (Ohio) baseball program, Smith compiled eight straight 30-win seasons, two NCAA Regional appearances and advanced to the Mid-American Conference Tournament finals six times.

He began his coaching career as head coach at Miami University-Middletown in 1990, served as an assistant coach at Miami (Ohio) from 1993-94 and was the pitching coach at IU from 1995-96.

A four-year letterwinner at Miami (Ohio), Smith was a pitcher and an infielder for the RedHawks, and played three minor league seasons in the Chicago Cubs organization.

Smith's Numbers

Div. I Record (years)	633-472-1 (19)
Record at ASU (years)	29-15 (1)

ASU Coaching Staff

Asst. Coach/Recruiting Coord	Ben Greenspan
Asst. Coach/Pitching Coach	Brandon Higelin
Asst. Coach	Fred Nori

z Stan	dings
Pac-12	Overall
W-L	W-L
16-5	34-11
14-7	29-15
15-9	29-15
13-8	32-15
12-9	30-14
11-13	27-18
9-12	27-21
8-13	25-21
9-15	24-21
7-14	16-27
6-15	20-26
	Pac-12 W-L 16-5 14-7 15-9 13-8 12-9 11-13 9-12 8-13 9-15 7-14

NCAA Rankings

- ASU ranks 19th in batting average at .304
- Ryan Burr ranks 6th in saves with 13 and 20th in appearances with 27

Pac-12 Rankings

- Ryan Burr ranks first in saves with 13, tied for 2nd in wins with seven, 6th in appearances with 27 and 8th in strikeouts with 59
- David Greer is fifth with a .351 batting average
- Trever Allen is tied for first in doubles with 15 and 8th with a .346 batting average
- Colby Woodmansee is tied for 6th in doubles with 13, 8th in RBI with 34 and 9th in hits with 57
- Johnny Sewald is first in stolen bases with 19, 6th in on-base percentage at .438, 6th in runs scored with 39, and 6th in walks with 27
- Ryan Kellogg is third in innings pitched with 83.2, tied for second in wins with seven and tied for 6th in strikeouts with 60
- Brian Serven is 4th in runners caught stealing with 15, and tied for 10th in home runs with five

The Long Ball Is Back

The Sun Devils have hit 24 home runs through 44 games, including five by catcher Brian Serven and RJ Ybarra. It took the Devils 51 games in 2014 to hit their 24th home run (May 18 vs Utah). Last season's home run leader, Trever Allen, notched his fourth and final home of the year during the Devils' 44th game of the season, May 4 at Oklahoma State.

Hitting Trends

Through the first 10 games of the season, the Devils hit over .300 just twice. In their second 10-game set of the season, they hit over .300 in all 10 games. In their third 10-game set, they hit over .300 just twice. In their fourth 10-game set, they hit .300 nine times. Over the past four games, they have hit .300 in each.

#OccupyPHXMuni

ASU ranks 14th in total attendance and is one of only two schools west of Texas to draw more than 80,000 fans this season. The Devils rank 17th in average attendance with 3,177 fans per game. ASU's 88,893 fans through 28 home games are the most in the past six seasons and ASU has the opportunity to reach 100,000plus in total attendance through 31 games for the first time in more than 25 years.

Ranked Wins

The Sun Devils have 10 wins over ranked opponents this season. They went 2-1 against then-No. 5 Oklahoma State on opening weekend and followed that up with a 1-2 record against then-No. 1 TCU, a 2-1 record against then-No. 24 Oregon State, a 2-1 at then-No. 15 Oregon, two wins against then-No. 24 Arizona, and 1-2 at No. 13 Cal.

Streaking

Center fielder Johnny Sewald has reached base in 26 consecutive games, the Devils' longest streak this season, and second baseman Andrew Snow (20) and right fielder Trever Allen (21) each reached in 20 consecutive games at one point this season. Allen's 18-game hitting streak was broken on March 29. It marked the longest streak at ASU since Riccio Torrez put together a 26-game streak in 2010. Snow (13game), third baseman David Greer (13-game) and catcher Brian Serven (10-game) have each put together double-digit hitting streaks this season.

Serven Finds His Power

Sophomore catcher Brian Serven has found his power stroke over the second half of the season: Through his first 69 at-bats, he had a .391 slugging percentage, a .304 batting average, 21 hits, three doubles, a home run, eight RBI and nine runs scored.

Through his second 69 at-bats, he had a .623 slugging percentage, a .377 batting average, 26 hits, five doubles, four home runs, 19 RBI and 14 runs scored.

Greer Comes Into His Own...

Sophomore **David Greer**, who became a regular fixture in the lineup when then-starting third baseman Dalton DiNatale was injured March 3, has started the past 33 games, including 32 at third base. He has a hit in 29 of them, and has gone 44-for-123 (.358), including nine doubles, two triples and a home run, with 24 RBI and 17 runs scored to go along with a .409 on-base percentage and a .488 slugging percentage. He has two game-winning RBI in that span (3/8 vs Long Beach State and 3/15 vs Oregon State), set a career high with three RBI vs LBSU March 8 and vs Arizona April 12, and has set his career high with three hits in four games.

...And So Does Snow

Freshman second baseman Andrew Snow has hit .354 (23-for-65) with five extra-base hits, 11 RBI, and 15 runs scored, and has tallied a .419 on-base percenge and a .477 slugging percentage in the past 18 games. In his previous nine starts he hit .286 (8-for-28) with two extra-base hits, seven RBI and one run scored, and a .364 on-base percentage and a .357 slugging percentage.

whood\#

Sophomore shortstop Colby Woodmansee leads the team with 19 multi-hit games and nine multi-RBI games, as well as hits, RBI and total bases. He has a hit in 35 of ASU's 44 games this season and has

Twitter: @ASU Baseball | Facebook: Sun Devil Baseball | Instagram: ASU Baseball | www.thesundevils.com

2015 Sun Devil Baseball • May 8-10 • UCLA



Projected Lineup:

C- Serven

1B- Bielek

2B-Snow

SS- Woodmansee

3B- Greer/DiNatale

LF- Peevyhouse

CF- Sewald

RF- Allen

DH- Committee

Stacking up with the Pac-12

- Batting Avg. 2nd at .304 Slugging Pct. 3rd at .427 On-Base Pct. 4th at .372 Runs Scored 5th at 255

- Hits 3rd with 461
- RBI 5th with 232 HR - T7th with 24
- Total bases 4th with 648 ERA 9th at 4.11
- Opposing Bat. Avg. 9th at .267
- Batters Struck Out -4th w/ 365
- Hits Allowed 8th with 404
- Fielding percentage T5th at
- Errors 4th with 45

Week BA CB WA D1 U PRE 18 .19 21 .24 .21 1 .18 .9 .17 .17 .21 2 .18 .9 .20 .17 .22 3 .18 .13 .21 .17 .22 4 .16 .14 .20 .12 .15 5 .16 .11 .19 .7 .17 6 .11 .9 .16 .6 .13 7 .11 .9 .12 .6 .11	
1 18 9 17 17 2 2 18 9 20 17 2 3 18 13 21 17 2 4 16 14 20 12 19 5 16 11 19 7 17 6 11 9 16 6 13	SA
2 18 9 20 17 21 3 18 13 21 17 22 4 16 14 20 12 19 5 16 11 19 7 17 6 11 9 16 6 12	
3	
4	
5	!
6)
	,
7	
)
8999	
9	
107	!
11)
12910161113	

BA- Baseball America

BA- Baseout America CB- Collegiate Baseball WA- National Collegiate Baseball Writers Assoc. D1 - D1Baseball.com

USA- USA Today Coaches Poll

reached base in 39 games, and has reached base in 49 of his past 58 games dating back to March 28, 2014, at UCLA. Woodmansee hit a walk-off home run in the 10th inning of the season opener for ASU's first walk-off home run since Joey DeMichele on June 3, 2011 vs. New Mexico (3-run homer in Tempe Regional) and became the first Devil in the past three seasons to hit multiple home runs on opening weekend (Abe Ruiz vs Western Michigan in 2012).

The team's weekend pitching rotation was altered prior to Long Beach State series March 6-8. Junior LHP Brett Lilek, the team's Friday night starter for 12 games in 2014 and through the first three weekends of 2015, was moved to the back of the rotation as the team's Sunday starter, a role he held for three weeks in 2014 before replacing RHP Ryan Burr as the team's Friday night starter prior to Tennessee series March 7-9, 2014. Sophomore RHP Seth Martinez, who made seven midweek starts in 2014 and two in 2015, was moved to the Friday night starter role. ASU used four pitchers in the Friday night role in six seasons between 2008 and 2013 with Mike Leake ('08, '09), Seth Blair ('10), Brady Rodgers ('11, '12) and Trevor Williams ('13). In the past two seasons the Devils have used three different pitchers (Burr, Lilek and Martinez) and have switched midseason in both '14 and '15.

Burr's Box Score Presence

Right-hander Ryan Burr is the only player in the nation with double-digit saves and seven wins, and he ranks first in the Pac-12 in saves with 13 and is tied for second in the conference with seven victories. He has already matched his career win total this season as he went 3-3 in 2014 and 4-2 in 2013. He is eighth in the conference with 59 strikeouts, and is the only full-time reliever to rank among the top eight in the Pac-12 in strikeouts.

More Burr - A Record Breaking Career

Junior RHP Ryan Burr recorded his 26th career save Feb. 18 in a win over Oklahoma to set the school's career saves record and currently has 37 in his career. Burr also currently ranks fifth in school history with 88 career appearances and is 11 away from the fourth spot, held by Ryan Bradley (1995-97). Burr, who collected 12 saves in each of his past two seasons, has 13 in 2015 and is one away from tying the single-season record. He broke Doug Nurnberg's record, which was set in 1965-67 and was the longest-standing individual career record in school history. Burr also set the freshmen record for single-season saves with 12 in 2013.

#KelloggShow

Junior LHP Ryan Kellogg is the first Sun Devil to lead the team in wins in consecutive seasons since Ken Jones in 1978-79. Sterling Slaughter (1962-63), Craig Swan (1970-72) and Floyd Bannister (1975-76) also accomplished the feat and Kellogg could join Swan as the only Devils to lead the team in wins in three consecutive seasons. In addition, Kellogg has 11 wins over ranked opponents, including four in 2015, three in 2013 and four in 2014. He has a career record of 26-5, including 18-2 in 26 career Pac-12 starts, and 25 of his 43 career starts have been quality starts. Kellogg is one of five Sun Devils in the past five seasons to earn repeat First Team All-Conference honors, joining Joey DeMichele (2011-12), Deven Marrero (2011-12), Riccio Torrez (2010-11) and Mitchell Lambson (2009-10). He has not issued a walk in three of his starts this season and 16 career starts. Among Div. I Canadian pitchers, Kellogg is tied for fourth all-time with 26 wins, and is just three wins from the top three, and all seven pitchers ahead of him played four season for their respective schools. Kellogg tossed his third career complete game in a win over Oregon on March 21, tied for the fourth most among ASU pitches since 2008. His 289.2 career innings pitched are the most since 2008, and his 43 career starts are the most since 2008.

Allen's ASU Career

Redshirt senior outfielder Trever Allen, who had nine home runs in 2013 and five in 2014, was the first Sun Devil to lead the team in home runs in consecutive seasons since Brett Wallace in 2007-08, and just the seventh in program history to do so. His 177 career starts are tied for the second most since 2008 (behind 199 by Matt Newman, 2008-11), his 691 at-bats are the second most behind Newman's 713, and his 191 games played trail only Newman's 223. He recorded his 200th career hit against Arizona on April 22.

K's & ERA & Opposing Batting Average

Junior LHP Brett Lilek is the first Sun Devil to lead the team in both ERA and strikeouts since Mike Leake in 2008 and 2009, and is the 11th player in school history to accomplish the feat. In addition, Lilek was one of just three pitchers in the Pac-12 in 2014, and one of just two returning pitchers in 2015, to finish in the top eight in the conference in the regular season in ERA, opposing batting average and strikeouts.

Junior center fielder Johnny Sewald has stolen a team-high 19 bases this season and 36 in his career - both marks rank as the most by any Sun Devil in the past three seasons.

Young, Seasoned Catcher

Sophomore catcher Brian Serven, who was named to the Johnny Bench Award Watch List, has caught 15 runners stealing base in 2015 and his career total of 30 is more than any Sun Devil since 2009. He became just the third true freshmen catcher in the past 20 years at ASU to start the majority of the season, joining Petey Paramore in 2006 and Trent Pratt in 1999. He also caught 15 runners stealing base in 2014, which was the most since Carlos Ramirez caught 15 in 2009 and is tied for the most by a Sun Devil since 2006.

A Trio Of Junior Preseason All-American Pitchers

ASU is the only school in Div. I with three pitchers on a preseason All-America team as junior left-handed starters Ryan Kellogg and Brett Lilek, and right-handed closer Ryan Burr were all named Louisville Slugger 2015 Preseason All-Americans (third team).

2015 Sun Devil Leaders

*Min. 30 AB, 5 app

Batting Average:

Greer, .351

Slugging Percentage:

Allen. .506

Total Bases:

Woodmansee, 84

Hits:

Woodmansee, 57

RBI:

Woodmansee, 34

HR:

Ybarra/Serven, 5

Runs Scored:

Sewald, 39

X-Base Hits:

Allen, 19

Stolen Bases:

Sewald, 19

Walks:

Sewald, 27

Kellogg, 83.2

Strikeouts:

Kellogg, 60

Wins:

Kellogg/Burr, 7

ERA:

Burr, 3.06

Saves:

Burr. 13

Appearances:

Burr, 27

Games Started:

Kellogg/Lilek, 12

Golden Spikes Tradition

Junior right-handed pitcher Ryan Burr was named to the Golden Spikes Midseason Watch List and is the first Devil since righthanded pitcher Trevor Williams in 2013 to earn a spot on the midseason list. The Sun Devils are the only team in the nation to boast three current pitchers who have been named to the preseason watch list for the Golden Spikes Award, given to the top amateur baseball student-athlete in the country. Junior left-handed pitcher Brett Lilek was named to the preseason watch list in 2015 and is the 11th Sun Devil to earn the recognition since 2010. He joins fellow juniors Burr and Ryan Kellogg, who earned the preseason nod in 2014, as current Sun Devil student-athletes to earn a spot on preseason watch list.

Legacy Devils

There are five Legacy Devils on the 2015 team: Trever Allen (father, Jaime), Joey Bielek (uncle, Brett Wallerstedt (football)), Coltin Gerhart (brother, Garth (football)), David Graybill (father, Dave Graybill), and Andrew Snow (uncle, Dustin Pedoria; father, Phil Snow (football assistant coach)).

Academic Success

Fourteen Arizona State University baseball student-athletes have been recognized during the Fall 2014 semester as Scholar Ballers®, which honors those who achieve a 3.0 GPA or higher. A total of 20 current baseball student-athletes have earned Scholar Baller® recognition in at least one of the past five semesters. Junior preseason All-America pitchers Ryan Burr and Ryan Kellogg each earned a 4.0 GPA this past semester, while freshmen Ryan Hingst and Eli Lingos each began their respective college careers with a 3.9 GPA in their first semesters.

Feeling The Draft

There are eight members of the 2015 Sun Devils who have had their name called during the annual Major League Baseball draft, including junior David Graybill, who has been drafted twice as a pitcher.

Player	Round	Team	Year
Ryan Kellogg	12th	Blue Jays	2012
Hever Bueno	17th	Yankees	2013
Ryan Lillard	30th	Royals	2014
David Graybill	31st	Dodgers	2012
-	32nd	Yankees	2014
Ryan Burr	33rd	Rangers	2012
Johnny Sewald	34th	Orioles	2012
Brett Lilek	37th	Mariners	2012
Tucker Baca	32nd	Braves	2014

Un Next

The Sun Devils head to Albuquerque, N.M., for a midweek game with New Mexico on May 12 at 7 p.m, before heading home for the final three-game Pac-12 series of the season vs. Washington State May 14-16. First pitch on Thursday is set for 7 p.m., with Friday slated for a 4 p.m. start and Saturday at 7 p.m. All three homes will be televised by the Pac-12 Networks and broadcast on NBC Sports Radio AM 1060.

Success Against The Pac Since 2000

ASU is 13-2 in series' against Washington State with 5 sweeps (losing series in '10 and '13)

ASU is 11-4 in series' against UCLA with 3 sweeps

ASU is 11-4 in series' against USC with 3 sweeps

ASU is 11-5 in series' against Cal with 5 sweeps

ASU is 11-5 in series' against Washington with 5 sweeps ASU is 11-5 in series' (with 2 sweeps) against UA

ASU is 10-6 in series' (with 4 sweeps) against Oregon State

ASU is 6-1 in series' (with 2 sweeps) against Oregon ASU is 4-0 in series' (three sweeps) against Utah

The only school in the league with an advantage over ASU since 2000 is Stanford. The Devils are 7-9 in series vs. the Cardinal in that span (ASU: 4 sweeps / Stanford: 1)

ASU has played 136 Pac-10/12 conference series since 2000 and has won or swept 95 of those series (including 36 sweeps), which equates to a .702 percentage. Conversely, ASU has only been swept 3 times in that span (by Oregon State in '11, and by Stanford and Oregon in '12).

Wins By Category

- Doubleheaders: 486-143; Season openers: 44-12-1
- Conference openers: 29-24 all-time (1-3 in Pac-12, 18-14 in Pac-10 10-7 in WAC)
- Ranked opponents (Since 2010): 62-50 with 22 wins over top-10 teams, including two road series wins over top-5 teams

2015 Preseason Honors

Ryan Burr (RHP)

-Louisville Slugger (Third Team)

-No. 6 2015 prospect in Pac-12 (Perfect Game)

-NCBWA Preseason Stopper of the Year Watch

Ryan Kellogg (LHP)
-Louisville Slugger (Third Team)

-No. 10 2015 prospect in Pac-12 (Perfect Game)

Brett Lilek (LHP)

-Golden Spikes Award Preseason Watch List

-Baseball America (Third Team)

-Louisville Slugger (Third Team)

-No. 2 2015 prospect in Pac-12 (Perfect Game)

Pac-12 Picks:

Arizona State was picked to finish third in the 2015 Preseason Pac-12 Coaches' Poll with 82 points, including two first-place votes. UCLA was picked to finish first, receiving 96 points, with Oregon in second at 84 points. ASU was also picked to finish third in the conference by Perfect Game and D1Baseball.com.

Five -Time NCAA Champions (1965, 1967, 1969, 1977, 1981) 👑 22 College World Series Appearances 💥 21 Conference Championships 120 All-Americans 🖞 14 National Players of the Year 🦞 8 College Baseball Hall of Fame Members 400 Major League Baseball Draft Picks' 🍟 102 Major Leaguers 🍟 49 Major League Baseball First-Round Draft Picks

Twitter: @ASU_Baseball | Facebook: Sun Devil Baseball | Instagram: ASU_Baseball | www.thesundevils.com

2015 Sun Devil Baseball • May 8-10 • UCLA



Today's Devils Are Tomorrow's Major Leaguers

- Most players taken in the MLB Draft since 2010 (41) five more than the next closet team, Florida.
- ASU's 102 Major Leaguers since 1959 is the most in the nation.
- The first-ever player drafted by the MLB was Sun Devil alum Rick Monday
- ASU is the only school at any level to have multiple No. 1 overall picks in June MLB Draft history
- Most unique first round players taken in the June MLB Draft with 20 (excludes compensation picks and redraftees)
- Most players drafted in a single year (15 in 2008)
- Most players ever drafted (400)

Regular Season Success

- ASU has the highest winning percentage among all Pac-12 schools since 1979 and has the fifth-highest winning percentage among all NCAA schools (2,742-1,335-8, .672)
- Has finished the season nationally ranked in 45 seasons, including 27 times in the top 10, 22 in the top 5 and five No. 1
- Have notched 52 consecutive 30-win seasons, which is the most in the NCAA, and have won at least 30 games in 54 of the program's 56-year history in the modern era. The streak started with the 1963 season when ASU went 34-13. Florida State is second with 50 consecutive.
- Has 30 40-win seasons, 18 50-win seasons and four 60-win seasons

Postseason Success

- 37 NCAA postseason appearances, tied for fifth most in NCAA history, 31 NCAA Regional appearances and 19 Regional titles
- 22 CWS appearances are the third most in NCAA history and 61 CWS wins are third most in NCAA history
- 10 CWS final appearances, which is third most in NCAA history (five National Championships, five runner-ups)

Pacing The Pac At The Plate...

The Sun Devils finished the regular season ranked first in the Pac-12 in batting average (.286), slugging percentage (.389), hits (546) and total bases (741), and were second in on-base percentage (.374) and runs scored (325). ASU has led the conference in slugging percentage, hits and total bases the past two seasons.

...And In All-Conference Selections

ASU leads the Pac-12 with 24 First Team All-Conference selections since 2010, three more than UCLA, four more than Arizona, and five more than Oregon State.

A Tradition Of USA Collegiate Baseball

Junior RHP Ryan Burr earned a spot on the USA Baseball Collegiate National Team for the second consecutive summer in 2014 and joined former Sun Devil Dustin Pedroia as the only two student-athletes in school history to be selected to the team in consecutive seasons. At least one Sun Devil has played on the Collegiate National Team in seven consecutive seasons, which is the longest streak in the NCAA. ASU has had a representative on the team each year since 2007 and a Sun Devil has been represented on the Collegiate National Team in 15 different seasons, which is fourth most behind Stanford (21), Cal State Fullerton (19) and Miami (17). ASU's 20 players are tied for the fourth most with Georgia Tech and trail Stanford (29), Cal State Fullerton (22) and Miami (21). In two summers with the USA Baseball CNT, Burr has pitched 20 2/3 innings and allowed only one total run. Opponents are hitting a miniscule .048 off of Burr as a member of the CNT and he has recorded nine saves, which is the most of any CNT pitcher in the past two years. Burr has struck out a remarkable 38 batters in his time in the Red, White and Blue, which puts him over 16 strikeouts per nine innings

Restarting A Baseball America Tradition:

The Sun Devils were ranked in the top 25 in six major preseason polls, including No. 18 by Baseball America. The Devils had a two-year hiatus from Baseball America's preaseason top 25 after they had been in the poll for 26 straight seasons, the longest streak in the nation.

Alone At The Top

Joe Arnold and Mike Kelly will be inducted into the National College Baseball Hall of Fame as part of the 2015 class. The two inductees give ASU a total of 10 Hall of Famers, the most from any single school in college baseball.

ASU's National College Baseball Hall of Famers

Joe Arnold (ASU: 1968; HOF: 2015) Sal Bando (ASU: 194-65 HOF: 2013) Eddie Bane (ASU: 1971-73; HOF: 2008) Floyd Bannister (ASU: 1974-76; HOF: 2008) Alan Bannister (ASU: 1970-72; HOF: 2010) Jim Brock (ASU: 1972-94; HOF: 2007) Bob Horner (ASU: 1976-78; HOF: 2006) Mike Kelly (ASU: 1989-91; HOF 2015)

Oddibe McDowell (ASU: 1983-84; HOF: 2011) Bobby Winkles (ASU: 1959-71; HOF: 2006)

National College Baseball Hall of Famers by School

Arizona State - 10 Texas - 9 Wichita State - 5 Louisiana State - 4 Miami - 4Michigan - 4 Oklahoma State - 4 USC - 4

Back To The Old New:

ASU moved back to Phoenix Municipal Stadium after playing 40 seasons at Packard Stadium from 1974-2014 The Devils played 137 games at Muni from 1964-74, and went 111-26 at the stadium, including 17-6 against Arizona. ASU's first game at Muni was April 10, 1964, and was a 5-3 win over Arizona. ASU's last game at Muni was March 18, 1974, and was 9-6 win over Colorado. ASU won District 7 titles in 1965 and 1967 at Muni before going on to win National Championships in Omaha. Former Sun Devil and eventual Major League Baseball Hall of Famer Reggie Jackson was the first college player to hit a home run at Muni.

Packing Them In

For the 10th consecutive year and the 11th time in the past 12 years, Arizona State led the West Coast and Pac-12 in total attendance, as well as regular season average attendance. 85,325 fans came to Winkles Field-Packard Stadium at Brock Ballpark during the 2014 season for an average of 2,844 in 30 home games, the 22nd highest average in the nation.

Five -Time NCAA Champions (1965, 1967, 1969, 1977, 1981) 🖞 22 College World Series Appearances 🖞 21 Conference Championships

MLB Devils

schools:

There are 12 Sun Devils on Major League

Baseball rosters, which is tied with Long Beach State for the most among all NCAA

Willie Bloomquist, Mariners; Kole Calhoun, Angels; Ike Davis, A's; Jake

Elmore, Rays; Andre Ethier, Dodgers; Ian

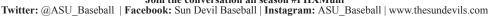
Dusin Pedroia, Red Sox; Andrew Romine,

Tigers; Eric Sogard, A's.

Kinsler, A's; Tuffy Gosewisch, D-backs; Jason Kipnis, Indians; Mike Leake, Reds;

120 All-Americans 14 National Players of the Year 8 College Baseball Hall of Fame Members

400 Major League Baseball Draft Picks 🖞 102 Major Leaguers 🖞 49 Major League Baseball First-Round Draft Picks





Arizona State Sun Devil Baseball 2015 Roster Numerical Roster (32)

No.	Name	Pos.	B/T	HT	WT	Yr./Exp.	Hometown (Previous School)
4	Andrew Snow	INF	R/R	6'1"	165	Fr./HS	Woodland, Calif. (Jesuit)
5	Joey Bielek^	INF	R/R	6'1"	213	Sr./1V	Scottsdale, Ariz. (Chaparral/ Cincinnati/Paradise Valley CC)
6	Brian Serven	C	R/R	6'0"	203	So./1V	Palm Desert, Calif. (Palm Desert)
7	Eder Erives	RHP	R/R	6'0"	167	So./1V	El Paso, Texas (Montwood)
8	Seth Martinez	RHP	R/R	6'2"	191	So./1V	Peoria, Ariz. (Sunrise Mountain)
9	Chris Beall^	INF	L/L	6'1"	216	Jr./2V	Phoenix, Ariz. (Brophy Prep)
10	Coltin Gerhart	OF	R/R	5'11"	210	Fr./HS	Murrieta, Calif. (Vista Murrieta)
14	RJ Ybarra^	C	R/R	5'11"	224	Jr./2V	Riverside, Calif. (Riverside Poly)
15	Darin Gillies^	RHP	R/R	6'4"	205	Sr./3V	Hollister, Calif. (San Benito)
16	Andrew Shaps	LHP	L/L	6'1"	179	Fr./HS	Paradise Valley, Ariz. (Chaparral)
17	Dalton DiNatale^	INF	L/R	6'4"	221	Jr./2V	Parkland, Fla. (Ontario Christian)
18	Johnny Sewald^	OF	L/R	6'0"	158	Jr./2V	Las Vegas, Nev. (Bishop Gorman)
20	Trever Allen*^	OF	R/R	5'11"	195	Sr./3V	Tempe, Ariz. (Corona Del Sol)
21	Jake Peevyhouse^	OF	L/L	5'10"	185	Sr./3V	Phoenix, Ariz. (Pinnacle)
23	Jordan Aboites^	INF/RHP	R/R	5'6"	140	Jr./2V	Long Beach, Calif. (Mayfair)
24	David Graybill^	RHP	R/R	6'5"	246	Jr./2V	Pheonix, Ariz. (Brophy Prep)
25	Ryan Lillard	INF	L/R	6'1"	190	Fr./HS	Urbandale, Iowa (Urbandale)
26	Brett Lilek^	LHP	L/L	6'4"	217	Jr./2V	South Holland, Ill. (Marian Catholic)
27	Zach Cerbo	C	R/R	5'9"	192	So./1V	Montville, N.J. (Bergen Catholic)
28	David Greer	INF	R/R	6'1"	203	So./1V	Scottsdale, Ariz. (Desert Mountain)
29	Grant Schneider	RHP	R/R	6'3"	205	Fr./HS	Austin, Texas (Lake Travis)
31	Trevor Horn	RHP	R/R	6'1"	180	Fr./HS	Scottsdale, Ariz. (Horizon)
32	Ryan Burr^	RHP	R/R	6'4"	216	Jr./2V	Highlands Ranch, Colo. (Highlands Ranch)
35	Tucker Baca	LHP	L/L	6'4"	193	Fr./HS	Suwanee, Ga. (North Gwinnett)
36	Hever Bueno	RHP	R/R	6'2"	199	So./1V	Mesa Ariz. (Westwood)
37	Colby Woodmansee	INF	R/R	6'3"	193	So./1V	Phoenix, Ariz. (Desert Vista)
38	Eric Melbostad^	RHP	R/R	6'4"	222	Jr./2V	Scottsdale, Ariz. (Pinnacle)
40	Reagan Todd	LHP	L/L	6'3"	218	Fr./HS	Centennial, Colo. (Regis Jesuit)
43	Ryan Peep	INF	R/R	5'11"	187	Fr./HS	Chandler, Ariz. (Hamilton)
46	Eli Lingos	LHP	L/L	6'0"	185	Fr./HS	Temecula, Calif. (Great Oak)
47	Ryan Hingst	RHP	R/R	6'4"	177	Fr./HS	El Paso, Texas (Franklin)
49	Ryan Kellogg^	LHP	R/L	6'6"	234	Jr./2V	Whitby, Ontario, Canada (Henry Street)

^{* -} Has utilized redshirt year, ^ - Draft eligible in 2015

Head Coach: 13 - Tracy Smith

Assistant Coach/Recruiting Coordinator: 2 - Ben Greenspan

Assistant Coach/Pitching Coach: 45 - Brandon Higelin

Assistant Coach: 11 - Fred Nori Graduate Manager: 19 - Abe Ruiz

Sports Medicine/Rehabilitation: Kenny McCarty

Strength & Conditioning: Jason Robbins Academic Adviser: Brittney Jarvie

Nickname Guide

#Gramps – Allen #MrDecember - Bielek #Believe - Burr #MontvilleCannon - Cerbo #Bridge - Gillies #KelloggShow - Kellogg #Crispy - Lilek #Sidewinder - Melbostad #TheAppetizer - Peep #House - Peevyhouse #Swerve - Serven #JohnnyBaseball - Sewald #Woody - Woodmansee #Tortuga - Ybarra

Pronunciation Guide

Jordan ABOITES - A-Boy-Tis Tucker BACA - BACH-a Joey BIELEK - BY-Lick HEVER Bueno - EVER Dalton DINATALE - Dee-Na-TALLY EDER ERIVES - ED-er A-Re-VIS DARIN GILLIES - Dare-IN Gill-EES Brett LILEK - Lil-ICK Eric MELBOSTAD - Mel-BO-Stad Fred NORI - NOR-i Johnny SEWALD - SEE-Wald Brian SERVEN - SIR-Vin Colby WOODMANSEE - Wood-MAN-See RJ YBARRA - YA-Bar-A

Alphabetical

23	Jordan Aboites	INF/RHP
20	Trever Allen	OF
35	Tucker Baca	LHP
9	Chris Beall	INF
5	Joey Bielek	INF
36	Hever Bueno	RHP
32	Ryan Burr	RHP
27	Zach Cerbo	C
17	Dalton DiNatale	INF
7	Eder Erives	RHP
10	Coltin Gerhart	OF
15	Darin Gillies	RHP
24	David Graybill	RHP
28	David Greer	INF
47	Ryan Hingst	RHP
31	Trevor Horn	RHP
49	Ryan Kellogg	LHP
26	Brett Lilek	LHP
25	Ryan Lillard	INF
46	Eli Lingos	LHP
8	Seth Martinez	RHP
38	Eric Melbostad	RHP
43	Ryan Peep	INF
21	Jake Peevyhouse	OF
29	Grant Schneider	RHP
6	Brian Serven	C
18	Johnny Sewald	OF
16	Andrew Shaps	LHP
4	Andrew Snow	INF
40	Reagan Todd	LHP
14	RJ Ybarra	C
37	Colby Woodmansee	INF
	-	

By Position

Catchers	3
Pitchers1	7
Infielders	9
Outfielders	
*players with multi-positions included	!

By Class

Seniors4
Juniors 10
Sophomores7
Freshmen11
B

Batting

Lefties	10
Righties	22

Pitching

Righties	1	(
Lefties		1

Twitter: @ASU Baseball | Facebook: Sun Devil Baseball | Instagram: ASU Baseball | www.thesundevils.com

2015 Sun Devil Baseball • May 8-10 • UCLA

Last Time it Happened in Sun Devil Baseball..

Hitting Categories:

A SUN DEVIL HIT A GRAND SLAM: Brian Serven, May 4, 2014, at Oklahoma State (12-14 L)
ASU HIT A WALK-OFF HOME RUN: Colby Woodmansee, February 13, 2015, vs. Oklahoma State (solo homer in 10th inning)
A SUN DEVIL LED OFF AG

A SUN DEVIL HIT FOR THE CYCLE: Travis Buck, March 7, 2003 vs. Southern Utah (19-0 win)
THE DEVILS HIT FOR THE CYCLE TO OPEN A GAME: April 27, 2003 vs. Washington State in first inning (HR/2B/1B/3B)

THE DEVILS HIT BACK-TO-BACK HOME RUNS: Drew Stankiewicz and Dalton DiNatale, May 21, 2013 vs BYU (7th inning, two-outs)

THE DEVILS HIT BACK-TO-BACK-TO-BACK HOME RUNS: Max Rossiter (3-run), RJ Ybarra and Trever Allen, May 5, 2013 vs Stanford (2nd inning)

A SUN DEVIL HIT TWO HOME RUNS IN ONE GAME: Brian Serven, March 29, 2015 vs. Stanford (14-6 W)

A SUN DEVIL HIT TWO HOME RUNS IN ONE GAME: Brian Serven, March 29, 2015 vs. Stanford (14-6 W)
A SUN DEVIL HIT THREE HOME RUNS IN A GAME: Joey DeMichele, May 1, 2011 vs. Stanford (ties ASU record)
A SUN DEVIL HAD 5 HITS IN A GAME: Brian Serven, March 29, 2015 vs. Stanford (5-for-5, 5 RBI)
A SUN DEVIL HAD 6 HITS IN A GAME: Travis Buck, March 13, 2005 vs. Western Illinois (6-for-8, 3 RBI)
A SUN DEVIL HAD 7 HITS IN A GAME: Jerry Mantlo, Feb. 6, 1972, vs. Michigan
A SUN DEVIL HAD 3 DOUBLES IN A GAME: Jake Peevyhouse, March 29, 2014 at No. 15 UCLA
A SUN DEVIL HAD 4 DOUBLES IN A GAME: Travis Buck, Feb. 28, 2004 vs. Connecticut (16-5 victory)

A SUN DEVIL HIT 2 TRIPLES IN A GAME: Joey DeMichele, May 6, 2011 vs. Long Beach State

A SUN DEVIL HAD 7 RBI IN A GAME: Andy Workman, May 8, 2011 vs. Long Beach State (17-9 win)

A SUN DEVIL HAD 7 RBI IN A GAME: Andy Workman, May 8, 2011 vs. Long Beach State (17-9 win)

A SUN DEVIL HAD 8 RBI IN A GAME: Kiel Roling, March 17, 2007 vs. Maine

A SUN DEVIL HAD 9 RBI IN A GAME: Jeremy West, April 27, 2003 vs. Washington State

A SUN DEVIL STOLE 4 BASES IN A GAME: Drew Maggi, April 10, 2010 at Washington State (ties school record)

A SUN DEVIL STOLE HOME: Jordan Aboites, Feb. 15, 2014 vs Baylor (7-4 win)

A SUN DEVIL STRUCK OUT FOUR OR MORE TIMES IN A GAME: Brian Serven, May 13, 2014 at UNLV (4 Ks in 9-5 win)

A SUN DEVIL WALKED FOUR TIMES IN A GAME: Dalton DiNatale, April 16, 2013 at Arizona (10-9 L)

A SUN DEVIL HITTER STRANDED SIX RUNNERS ON BASE: Brian Serven (7), April 29, 2015 at Washington

A SUN DEVIL RECORDED 13 TOTAL BASES: Jeremy West (14), April 27, 2003 vs. Washington State (3 HR, 2 1B)

A SUN DEVIL HAD AN INSIDE THE PARK HOME RUN: Trever Allen, March 1, 2012 vs. Št. Louis

A SUN DEVIL SCORED FIVE RUNS IN A GAME: Kiel Roling, February 4, 2007 vs. Southern Utah (5 runs scored)

A SUN DEVIL WAS HIT BY PITCHES TWO OR MORE TIMES: Andrew Snow at Cal, May 1, 2015 (5-3 W)

AN OPPONENT HIT TWO HOME RUNS IN ONE GAME: D.J. Peterson (New Mexico), April 9, 2012 at New Mexico (15-6 loss)

AN OPPONENT HIT A WALK-OFF HOME RUN: Kevin Williams (UCLA), March 16, 2012 at Jackie Robinson Stadium (Solo HR in 9th inning)

AN OPPONENT HIT A LEADOFF HOME RUN: Andy Lentz (Washington), May 17, 2008 at Packard Stadium (off Josh Satow)

Pitching Categories:

A SUN DEVIL PITCHER THREW A NO-HITTER: Ryan Kellogg, March 23, 2013, vs Oregon State (4-0 W)

A SUN DEVIL PITCHER THREW A PERFECT GAME: Eddie Bane, March 2, 1973, vs. Cal State Northridge (ASU 9, CSUN 0)

A SUN DEVIL PITCHER THREW A ONE-HITTER: Brian Flores, May 20, 2007 at Oregon State (ASU 8, OSU 1)

A SUN DEVIL PITCHER THREW A ONE-HITTER: Brian Flores, May 20, 2007 at Oregon State (ASU 8, OSU 1)

A SUN DEVIL PITCHER THREW A TWO-HITTER: Will Waldrip, Jan. 23, 1999, vs. Hawaii-Hilo (ASU 3, Hilo 0)

ARIZONA STATE WAS NO-HIT: Phil Keller (Stanford), March 23, 1970 (Stanford 1, ASU 0)

ARIZONA STATE WAS ONE-HIT: Sean Silva/Brent Wheatley (USC), April 12, 2013 (USC 5, ASU 0)

A SUN DEVIL PITCHER THREW A COMPLETE GAME: Ryan Kellogg, March 21, 2015, at Oregon (2-1 W)

A SUN DEVIL PITCHER THREW A COMPLETE GAME SHUTOUT: Ryan Kellogg, April 26, 2014, at Arizona (7-0 W)

A SUN DEVIL PITCHER THREW BACK-TO-BACK COMPLETE GAMES: Trevor Williams in 2013 (3/1 (8-1 W, Pacific) and 3/9 (4-0 W, Long Beach State)) SUN DEVIL PITCHERS THREW BACK-TO-BACK COMPLETE GAME SHUTOUTS: Brady Rodgers/Kramer Champlin, May 20 and 21, 2011 at Washington

AN OPPOSING PITCHER THREW A COMPLETE GAME: Tyler Davis, at Washington, April 18, 2015 (ASU 4, UW 3)

AN OPPOSING PITCHER THREW A COMPLETE GAME: Tyler Davis, at Washington, April 18, 2015 (ASU 4, UW 3)
THE SUN DEVILS SHUT OUT AN OPPONENT (1 OR MORE PITCHERS): vs. New Mexico State, April 29, 2014 (2-0 W)
THE SUN DEVILS WERE SHUT OUT: vs Oregon State, March 13, 2015 (OSU 1, ASU 0)
A SUN DEVIL STRUCK OUT 10 OR MORE BATTERS IN A GAME: Ryan Kellogg (10), March 2, 2014 vs. #14 Oklahoma State (5.0 IP, Surprise, Ariz.)
A SUN DEVIL STRUCK OUT 15 OR MORE BATTERS IN A GAME: Mike Leake (15), May 30, 2009 vs. Oral Roberts (CG, 4-1 Win in Tempe Regional)
AN OPPOSING PITCHER STRUCK OUT 10 OR MORE SUN DEVILS: Tyler Davis, Washington, April 18, 2014 (ASU 4, UW 3)
THE SUN DEVIL PITCHING STAFF DID NOT WALK A BATTER: Ryan Kellogg and Ryan Burr, Feb. 28, 2015, vs Gonzaga (5-2 W)

A SUN DEVIL PITCHER RECORDED 10 WINS IN A SEASON: Ryan Kellogg, 11-1 (2013) A SUN DEVIL PITCHER HIT THREE BATTERS IN A GAME: Brett Lilek (3), April 4, 2015 at Utah (6-5 W)

Fielding Categories:

THE SUN DEVILS HAD NO ERRORS IN A GAME: at Cal, May 1, 2015 (W, 5-3)

A SUN DEVIL COMMITTED THREE OR MORE ERRORS IN A GAME: Andrew Romine, May 19, 2006 at Arizona (3)
A SUN DEVIL COMMITTED THREE OR MORE ERRORS IN A GAME: Andrew Romine, May 19, 2006 at Arizona (3)
A SUN DEVIL HAD 16 OR MORE PUTOUTS IN A GAME: Zach Wilson, First Base (20), April 21, 2011 at Cal
A SUN DEVIL HAD 20 OR MORE PUTOUTS IN A GAME: Zach Wilson, First Base (20), April 21, 2011 at Cal
A SUN DEVIL HAD EIGHT OR MORE ASSISTS IN A GAME: James McDonald (2B, 12 assists), April 5, 2013 vs. Oregon
A SUN DEVIL CAUGHT AND PITCHED IN THE SAME INNING: Jordan Swagerty, March 17, 2010 vs. USC (twice in 2010)
THE SUN DEVILS TURNED FIVE DOUBLE PLAYS IN A GAME: April 25, 2010, vs. Washington (5 - ties school record)

THE SUN DEVILS TURNED A TRIPLE PLAY: February 27, 2007 at Arizona (Eric Sogard (2B), Brett Wallace (1B) and Andrew Romine (SS))

Scoring and Misc. Categories:

THE SUN DEVILS RECORDED 20 OR MORE HITS: 23, vs. San Francisco, April 28, 2010 (21-3 win)

THE SUN DEVILS RECORDED 20 OR MORE HITS: 23, vs. San Francisco, April 26, 2010 (21-3 win)
THE SUN DEVILS RECORDED 20 HITS IN BACK-TO-BACK GAMES: February 3-4, 2007 vs. Southern Utah (22/22)
THE SUN DEVILS SCORED 20 OR MORE RUNS: 21, vs. San Francisco, April 28, 2010 (21-3 win)
THE SUN DEVILS SCORED 30 OR MORE RUNS: 30, March 13, 2005 vs. Western Illinois (30-13 victory in Baton Rouge, La.)
THE SUN DEVILS SCORED 10 OR MORE RUNS IN AN INNING: (11 - 5th), April 26, 2015 vs. Tennessee Tech (W, 16-4)

THE SUN DEVILS LEFT 15 OR MORE RUNNERS ON BASE: vs. St. Marys, March 4, 2012 (L, 4-3, 16 LOB)
THE SUN DEVILS SURRENDERED A NINTH INNING LEAD: vs. Tennessee Tech, April 25, 2015 (led 4-3, gave up four in ninth, lost 7-4 in 9th)

ASU SWEPT A THREE-GAME PAC-12 SERIES: vs. Stanford March 27-29, 2015 (7-6, 6-3, 14-6)
ASU WAS SWEPT IN A PAC-12 SERIES: at Stanford, April 20-22, 2012 (5-17 L, 7-8 L, 5-9 L)
ASU WAS SWEPT IN A PAC-12 SERIES AT HOME: vs. USC, March 27-29, 1997 at Packard Stadium (12-7 L, 15-4 L, 11-7 L)
THE SUN DEVILS PLAYED EXTRA INNINGS: at Washington April 19, 2015 (6-5 W in 10 innings)

THE SUN DEVILS PLAYED 14 OR MORE INNINGS: at Cal, April 21, 2011 (6-4 win in 17 innings)
THE SUN DEVILS PLAYED BACK-TO-BACK EXTRA-INNING GAMES: June 12 and 13 vs. Arkansas in Super Regional (both 12 innings)

ASU PLAYED A GAME OVER 5 HOURS: at Cal, April 21, 2011, 5:11 (6-4 win in 17 innings)



2015 STARTERS BY POSITION

LF Peevyhouse38 (26-12) Gerhart5 (3-2) Serven1 (0-1)	CF Sewald43 (28-15) Beall1 (1-0)	RF Allen
SS		2B
Woodmansee44 (29		27 (18-9)
· ·		16 (11-5)
	Greer	1 (0-1)
3B Greer33 (22-11) DiNatale10 (7-3) Aboites1 (0-1)	B Y L	1B Bielek
Kellogg12 (8-4)		DH
Lilek12 (8-4)		Ybarra29 (21-8)
Martinez11 (9-2)		Serven4 (4-0)
Gillies3 (0-3)		Lillard3 (1-2)
Hingst3 (2-1)		Greer
Graybill2 (2-0)	C	DiNatale2 (0-2) Bielek1 (1-0)
Bueno1 (0-1)	Serven34 (23-11)	Cerbo1 (1-0)
	Cerbo10 (6-4)	Kellogg1 (0-1)
		Martinez1 (1-0)

 $\label{lem:conversation all season \#PHXMuni} \textbf{Twitter: @ASU_Baseball | Facebook: Sun Devil Baseball | Instagram: ASU_Baseball | www.thesundevils.com}$

2015 Sun Devil Baseball • May 8-10 • UCLA



2015 Accolades

Junior RHP Ryan Burr - Pac-12 Pitcher of the Week - February 16 Sophomore C Brian Serven - Johnny Bench Award Watch List - March 11 Junior RHP Ryan Burr - Golden Spikes Award Midseason Watch List - April 9 Junior RHP Ryan Burr - NCBWA Stopper of the Year Midseason Watch List - April 21 Junior RHP Ryan Burr - College Baseball Hall of Fame Pitcher of the Year Watch List - April 23 Sophomore SS Colby Woodmansee - Brooks Wallace Award Watch List - April 23 Senior OF Trever Allen - Senior CLASS Award Finalist - April 30 Junior RHP Ryan Burr - CoSIDA Academic All-District - May 7

Home Runs

No.	Player	Opponent (date)	Inning	Type
1	Woodmansee	Oklahoma State (2/13)	10th	Solo (walk-off, no outs)
2	Ybarra	Oklahoma State (2/15)	4th	Solo (1-0 count, one out)
3	Woodmansee	Oklahoma State (2/15)	7th	Solo (3-1, one out)
4	Ybarra	TCU (2/21)	3rd	3-run (0-0 count, one out)
5	Ybarra	TCU (2/22)	2nd	Solo (1-0 count, leadoff)
6	Greer	TCU (2/22)	3rd	Solo (0-2 count, leadoff)
7	DiNatale	CSU Bakersfield (2/26)	4th	Solo (0-0 count, one out)
8	DiNatale	CSU Bakersfield (2/27)	2nd	Solo (1-0, leadoff)
9	Serven	Long Beach State (3/8)	6th	Solo (2-1, two outs)
10	Serven	Stanford (3/29)	7th	Solo (1-0, leadoff)
11	Ybarra	Stanford (3/29)	7th	2-run (2-0, two out)
12	Serven	Stanford (3/29)	8th	3-run (1-1, one out)
13	Woodmansee	New Mexico State (3/31)	1st	2-run (0-0, one out)
14	Allen	New Mexico State (3/31)	6th	3-run (1-2, one out)
15	Snow	at Utah (4/2)	12th	2-run (1-1, one out)
16	Serven	at Utah (4/3)	6th	Solo (2-0, two outs)
17	Peevyhouse	Arizona (4/11)	5th	2-run (1-1, one out)
18	Sewald	at Washington (4/17)	4th	3-run (1-0, two outs)
19	Woodmansee	at Washington (4/18)	4th	Solo (0-0, one out)
20	Serven	at Washington (4/19)	5th	Solo (0-1, one out)
21	Greer	Tennessee Tech (4/25)	6th	Solo (2-1, leadoff)
22	Ybarra	Tennessee Tech (4/25)	6th	2-run (2-1, one out)
23	Allen	at Cal (5/1)	9th	2-run (0-0, one out)
24	Aboites	at Cal (5/3)	8th	Solo (0-2, leadoff)

Game-winning RRI

<u>vinning RBI</u>			
Player	Opponent (date)	Inning	Type
	Oklahoma State (2/13)	10th	Solo HR (walk-off, no outs)
Ybarra	Oklahoma State (2/14)	2nd	Sacrifice fly (1 outs)
Woodmansee	Oklahoma (2/18)	7th	Two-run double (2 outs)
Peevyhouse	TCU (2/21)	8th	Sacrifice fly (1 outs)
Aboites	CSU Bakersfield (2/26)	9th	Single (walk-off, 0 outs)
Ybarra	Purdue (2/27)	5th	Single (0 outs)
Ybarra	Long Beach State (3/6)	5th	Double (1 out)
Greer	Long Beach State (3/8)	4th	Single (1 out)
Cerbo	UNLV (3/11)	5th	Two-run single (2 outs)
Serven	Oregon State (3/14)	9th	Single (walk-off, 2 outs)
Greer	Oregon State (3/15)	8th	Hit-by-pitch (0 outs)
Bielek	New Mexico (3/18)	8th	Single (2 outs)
Woodmansee	at Oregon (3/21)	8th	Single (1 out)
Beall	Stanford (3/27)	9th	Single (walk-off, 2 outs)
Peevyhouse	Stanford (3/28)	5th	Triple (1 out)
Ybarra	Stanford (3/29)	7th	Two-run HR (2 outs)
Allen	New Mexico St (3/31)	6th	Three-run HR (1 out)
Snow	at Utah (4/2)	12th	Two-run HR (1 out)
Bielek	at Utah (4/4)	10th	Single (1 out)
Peevyhouse	Arizona (4/11)	9th	Single (walk-off, 1 out)
Bielek	Arizona (4/12)	5th	Double (0 outs)
Snow	at Washington (4/18)	7th	Single (2 outs)
Cerbo	at Washington (4/19)	10th	Double (1 out, pinch-hit)
Serven	at Arizona (4/22)	7th	Double (1 out)
Sewald	Tennessee Tech (4/24)	2nd	Single (0 outs)
Peevyhouse	Tennessee Tech (4/26)	4th	Single (2 outs)
Allen	at Cal (5/1)	9th	Two-run HR (one out)
	Player Woodmansee Ybarra Woodmansee Peevyhouse Aboites Ybarra Ybarra Greer Cerbo Serven Greer Bielek Woodmansee Beall Peevyhouse Ybarra Allen Snow Bielek Peevyhouse Bielek Snow Cerbo Serven Sewald Peevyhouse	Player Woodmansee Ybarra Woodmansee Peevyhouse Aboites Cerbo Bielek Woodmansee Beall Stanford (3/27) Peevyhouse Allen New Mexico (3/18) Peevyhouse Allen New Mexico (3/18) New Mexico (3/18) Stanford (3/27) Peevyhouse Ybarra Aboites Cerbo UNLV (3/11) Serven Oregon State (3/14) Greer Oregon State (3/14) Greer Oregon State (3/15) Bielek New Mexico (3/18) Woodmansee Beall Stanford (3/27) Peevyhouse Ybarra Stanford (3/28) Ybarra Stanford (3/29) Allen New Mexico St (3/31) Snow at Utah (4/2) Bielek Arizona (4/11) Bielek Arizona (4/12) Snow at Washington (4/18) Serven at Arizona (4/22) Sewald Peevyhouse Tennessee Tech (4/24)	Player Opponent (date) Inning Woodmansee Oklahoma State (2/13) 10th Ybarra Oklahoma State (2/14) 2nd Woodmansee Oklahoma (2/18) 7th Peevyhouse TCU (2/21) 8th Aboites CSU Bakersfield (2/26) 9th Ybarra Purdue (2/27) 5th Ybarra Long Beach State (3/6) 5th Greer Long Beach State (3/8) 4th Cerbo UNLV (3/11) 5th Serven Oregon State (3/14) 9th Greer Oregon State (3/15) 8th Bielek New Mexico (3/18) 8th Woodmansee at Oregon (3/21) 8th Beall Stanford (3/27) 9th Peevyhouse Stanford (3/28) 5th Ybarra Stanford (3/28) 5th Ybarra Stanford (3/29) 7th Allen New Mexico St (3/31) 6th Snow at Utah (4/2) 12th Bielek Ariz

Two-out RBI

<u>Iwo-ou</u>				
No.	Player	Opponent (date)	Inning	Type
2	Peevyhouse	Oklahoma St (2/15)	5th	Two-run double
3	Bielek	Oklahoma (2/18)	3rd	Single
4	Allen	Oklahoma (2/18)	7th	Double
6	Woodmansee	Oklahoma (2/18)	7th	Double
7	Serven	Oklahoma (2/18)	7th	Single
8	Sewald	Oklahoma (2/18)	7th	Single
9	Snow	Purdue (2/27)	2n	Single
10	Peevyhouse	Purdue (2/27)	3rd	Single
11	Sewald	Purdue (2/27)	5th	Single (bunt)
12	Lillard	Purdue (2/27)	5th	Single
13	Ybarra	Purdue (2/27)	5th	Single
14	DiNatale	Purdue (2/27)	5th	Two-run double
15	Serven	Purdue (2/27)	8th	Single
16	DiNatale	Gonzaga (2/28)	5th	Double
17	Ybarra	Long Beach St (3/7)	1st	Single
18	Allen	Long Beach St (3/7)	6th	Single
19	Sewald	Long Beach St (3/8)	2nd	Single
20	Serven	Long Beach St (3/8)	6th	Solo home run
22	Allen	UNLV (3/11)	5th	Two-run single
25	Cerbo	UNLV (3/11)	5th	Two-run single
26	Bielek	Oregon State (3/14)	8th	Single
27	Serven	Oregon State (3/14)	9th	Single
28	Ybarra	Oregon State (3/15)	1st	Single
30	Woodmansee	Oregon State (3/15)	7th	Two-run single
31	Bielek	New Mexico (3/18)	8th	Single
32	Bielek	at Oregon (3/20)	4th	Double
33	Allen	at Oregon (3/20)	5th	Single
35	Greer	at Oregon (3/20)	5th	Two-run single
36	Greer	Stanford (3/27)	3rd	Single
38	Beall	Stanford (3/27)	9th	Two-run single
39	Sewald	Stanford (3/28)	2nd	Single
40	Cerbo	Stanford (3/29)	3rd	Single
41	Greer	Stanford (3/29)	5th	Single
43	Ybarra	Stanford (3/29)	7th	Two-run home run
44	Lillard	Stanford (3/29)	8th	Single
46	Snow	Stanford (3/29)	8th	Two-run single
47	Serven	at Utah (4/2)	4th	Single
48	Serven	at Utah (4/3)	6th	Solo home run
50 52	Woodmansee	at Utah (4/3)	9th	Two-run double
52	Greer	at Utah (4/4)	1st	Two-run double
53	Sewald	at Utah (4/4)	9th	Single
54	Serven	at UNLV (4/7)	1st	Single
55	Woodmansee	at UNLV (4/7)	2nd	Single
56	Allen	at UNLV (4/7)	9th	Single
57	Woodmansee	Arizona (4/12)	8th	Single
58	Beall	Arizona (4/12)	8th	Double
59	Serven	Arizona (4/13)	9th	Walk
62	Sewald	at Washington (4/17)	4th	Three-run home run
63	Bielek	at Washington (4/17)	5th	Single
64	Snow	at Washington (4/18)	5th	Triple
65	Sewald	at Washington (4/18)	5th	Double
66	Snow	at Washington (4/18)	7th	Single
67	Beall	at Washington (4/19)	8th	Double
68	Woodmansee	Tennessee Tech (4/24)	8th	Single
69	Woodmansee	Tennessee Tech (4/25)	5th	Double
70	Serven	Tennessee Tech (4/26)	1st	Single
71	Greer	Tennessee Tech (4/26)	1st	Triple
72	Peevyhouse	Tennessee Tech (4/26)	4th	Single
73	Ybarra	Tennessee Tech (4/26)	5th	Double
74	Cerbo	at Arizona (4/28)	9th	Single
75	Sewald	at Cal (5/1)	5th	Double
77	Peevyhouse	at Cal (5/1)	5th	Two-run double
78	Greer	at Cal (5/3)	1st	Single
79	Woodmansee	at Cal (5/3)	2nd	Single

Total By Player

11 - Woodmansee 6 - Ybarra 10 - Sewald 5 - Bielek 10 - Serven 5 - Snow 8 - Greer 4 - Beall 6 - Allen 4 - Cerbo 3 - DiNatale 6 - Peevyhouse

Woodmansee

Serven

2 - Lillard

2nd

2nd

Single

Single

Five -Time NCAA Champions (1965, 1967, 1969, 1977, 1981) 🖞 22 College World Series Appearances 🖞 14 National Players of the Year 🦞 8 College Baseball Hall of Fame Members

21 Conference Championships

at Cal (5/3)

at Cal (5/3)

79

80





2015 SEASON STATISTICS

Record: 29-15 • Home: 21-8 • Away: 8-7 • Pac-12: 14-7

Player	avg	gp-gs	ab	r	h	2b	3b	hr	rbi	tb	slg%	bb	hp	so	gdp	ob%	sf	sh	sb-att	ро	а	е	fld%
28 Greer, David	.351	38-36	131	18	46	9	2	2	26	65	.496	10	3	26	3	.404	2	2	4-8	25	48	6	.924
20 Allen, Trever	.346	43-41	156	34	54	15	2	2	20	79	.506	10	2	26	2	.388	2	1	3-6	89	3	1	.989
4 Snow, Andrew	.333	34-27	96	16	32	5	1	1	18	42	.438	7	5	14	3	.400	2	6	1-4	46	75	4	.968
5 Bielek,Joey	.331	39-33	121	19	40	8	1	0	13	50	.413	11	1	22	3	.382	3	1	6-7	263	22	2	.993
6 Serven,Brian	.327	43-40	150	23	49	8	0	5	28	72	.480	8	6	23	0	.384	0	4	3-3	263	46	4	.987
37 Woodmansee,Colby	.320	44-44	178	30	57	13	1	4	34	84	.472	15	0	32	1	.365	4	0	1-3	57	119	8	.957
18 Sewald, Johnny	.315	43-43	162	39	51	5	2	1	15	63	.389	27	10	23	2	.438	2	2	19-24	99	1	0	1.000
21 Peevyhouse,Jake	.303	43-38	132	21	40	5	3	1	19	54	.409	24	2	26	2	.410	3	0	2-7	61	5	1	.985
14 Ybarra,RJ	.289	39-32	114	21	33	9	0	5	21	57	.500	18	1	24	5	.382	3	0	1-3	28	3	2	.939
17 Dinatale, Dalton	.259	19-13	54	6	14	3	0	2	7	23	.426	3	0	2	1	.298	0	0	1-2	13	14	3	.900
27 Cerbo,Zach	.250	26-11	48	8	12	2	0	0	10	14	.292	7	2	7	1	.362	1	2	1-1	94	10	2	.981
23 Aboites, Jordan	.231	27-17	65	4	15	1	2	1	8	23	.354	0	0	4	5	.227	1	5	0-1	31	50	3	.964
25 Lillard,Ryan	.231	20-5	26	8	6	1	0	0	3	7	.269	0	0	11	0	.231	0	0	0-0	14	0	2	.875
9 Beall, Christopher	.173	29-8	52	3	9	2	0	0	7	11	.212	2	1	15	0	.218	0	0	0-0	66	9	1	.987
10 Gerhart, Coltin	.120	16-6	25	2	3	1	0	0	2	4	.160	3	1	6	0	.241	0	0	1-1	8	0	0	1.000
16 Shaps, Andrew	.000	21-0	6	1	0	0	0	0	1	0	.000	0	0	3	0	.000	1	0	0-0	3	0	0	1.000
24 Graybill,David	.000	8-0	1	2	0	0	0	0	0	0	.000	0	0	1	0	.000	0	0	0-0	4	0	1	.800
8 Martinez,Seth	.000	1-1	0	0	0	0	0	0	0	0	.000	0	0	0	0	.000	0	0	0-0	3	10	0	1.000
49 Kellogg,Ryan	.000	1-1	0	0	0	0	0	0	0	0	.000	0	0	0	0	.000	0	0	0-0	5	16	0	1.000
32 Burr,Ryan	.000	1-0	0	0	0	0	0	0	0	0	.000	1	0	0	0	1.000	0	0	0-0	3	2	0	1.000
7 Erives,Eder	.000	1-0	0	0	0	0	0	0	0	0	.000	0	0	0	0	.000	0	0	0-0	3	2	0	1.000
Totals	.304	44	1517	255	461	87	14	24	232	648	.427	146	34	265	28	.372	24	23	43-70	1190	458	45	.973
Opponents	.268	44	1510	213	404	57	14	31	193	582	.385	162	33	365	25	.348	15	31	43-63	1151	464	45	.973

LOB - Team (338), Opp (348). DPs turned - Team (31), Opp (32). IBB - Team (7), Serven, B 1, Woodmansee 1, Bielek, J 1, Greer, D 1, Ybarra 1, Peevyhouse 1, Allen, T 1, Opp (9). Picked off - Allen, T 2, Sewald, J 2, Snow, A 2, Aboites, J 1, Woodmansee 1.

(All games Sorted by Earned run avg)

Player	era	w-l	app gs	cg	sho	sv	ip	h	r	er	bb	so	2b	3b	hr	b/avg	wp	hp	bk s	fa s	sha
32 Burr,Ryan	3.06	7-2	27 0	0	0/0	13	32.1	34	15	11	19	59	4	1	2	.264	3	3	3	1	4
7 Erives,Eder	3.28	1-0	15 0	0	0/0	0	24.2	22	11	9	10	25	5	0	1	.244	0	3	0	2	2
8 Martinez,Seth	3.41	2-0	12 11	0	0/0	0	60.2	56	32	23	20	47	6	1	7	.243	6	2	0	0	6
15 Gillies, Darin	3.72	2-4	21 3	0	0/0	0	36.1	30	19	15	12	43	5	4	2	.226	5	3	0	2	1
49 Kellogg,Ryan	3.76	7-1	12 12	1	0/0	0	83.2	93	37	35	16	60	12	2	9	.286	12	1	1	1	8
35 Baca, Tucker	3.86	1-0	7 0	0	0/0	0	4.2	7	2	2	3	2	0	1	0	.350	0	1	0	0	0
26 Lilek,Brett	3.97	3-2	12 12	0	0/0	0	56.2	51	28	25	28	44	9	2	3	.251	5	8	1	1	5
16 Shaps, Andrew	4.15	0-0	6 0	0	0/0	0	4.1	1	3	2	3	10	1	0	0	.067	2	2	0	1	0
38 Melbostad, Eric	4.61	0-1	11 0	0	0/0	3	13.2	16	7	7	4	6	2	0	0	.296	1	2	0	1	0
47 Hingst, Ryan	4.91	3-2	8 3	0	0/0	0	18.1	22	11	10	8	14	2	0	1	.306	2	0	0	1	1
23 Aboites, Jordan	5.21	2-2	15 0	0	0/0	0	19.0	28	12	11	11	13	4	0	2	.368	2	2	0	2	1
46 Lingos, Eli	5.30	1-1	11 0	0	0/0	0	18.2	13	14	11	7	17	3	2	1	.197	1	2	1	1	1
24 Graybill, David	5.40	0-0	6 2	0	0/0	0	6.2	4	5	4	7	7	1	0	0	.182	0	3	0	1	1
36 Bueno, Hever	7.71	0-0	12 1	0	0/0	0	14.0	25	13	12	10	15	3	1	1	.385	3	0	1	1	1
29 Schneider, Grant	12.00	0-0	3 0	0	0/0	0	3.0	2	4	4	4	3	0	0	2	.200	0	1	0	0	0
Totals	4.11	29-15	44 44	1	0/0	16	396.2	404	213	181	162	365	57	14	31	.268	42	33	7	15	31
Opponents	5.07	15-29	44 44	2	2/1	8	383.2	461	255	216	146	265	87	14	24	.304	46	34	11	24	23

PB - Team (6), Serven, B 5, Cerbo, Z 1, Opp (9). Pickoffs - Team (4), Kellogg, R 1, Cerbo, Z 1, Martinez, S 1, Lingos, E 1, Opp (8).SBA/ATT - Serven,B (30-45), Lilek,B (12-16), Cerbo,Z (13-15), Burr,R (8-10), Martinez,S (5-9), Bueno,H (5-6), Kellogg,R (3-5), Lingos, E (2-3), Melbostad, E (2-3), Gillies, D (2-3), Aboites, J (1-3), Graybill, D (1-2), Hingst, R (0-1), Shaps, A (1-1), Schneider, G (1-1).

2015 Sun Devil Baseball • May 8-10 • UCLA



2015 PAC-12 STATISTICS

Pac-12: 14-7 • Home: 7-2 • Away: 7-5

Player	avg	gp-gs	ab	r	h	2b	3b	hr	rbi	tb	slg%	bb	hp	so	gdp	ob%	sf	sh	sb-att	ро	а	е	fld%
20 Allen,Trever	.351	20-20	77	18	27	7	1	1	6	39	.506	7	2	16	1	.419	0	0	2-3	40	1	0	1.000
4 Snow, Andrew	.349	20-19	63	12	22	4	1	1	11	31	.492	5	4	9	3	.425	1	6	1-3	29	52	4	.953
18 Sewald, Johnny	.342	20-20	79	16	27	4	1	1	10	36	.456	13	3	10	1	.443	2	1	6-9	49	1	0	1.000
9 Beall, Christopher	.313	11-1	16	2	5	2	0	0	5	7	.438	0	0	4	0	.313	0	0	0-0	4	0	0	1.000
28 Greer, David	.299	21-21	77	10	23	7	1	0	15	32	.416	7	3	19	1	.375	1	2	3-6	17	33	5	.909
5 Bielek, Joey	.290	21-19	69	11	20	7	0	0	7	27	.391	8	0	13	1	.359	1	0	2-2	169	15	0	1.000
25 Lillard,Ryan	.286	10-2	7	5	2	0	0	0	1	2	.286	0	0	4	0	.286	0	0	0-0	0	0	0	.000
6 Serven, Brian	.280	21-21	82	12	23	2	0	4	14	37	.451	5	4	11	0	.352	0	3	0-0	128	26	3	.981
21 Peevyhouse,Jake	.279	20-20	68	7	19	1	1	1	11	25	.368	10	2	12	1	.383	1	0	1-4	39	2	0	1.000
37 Woodmansee,Colby	.267	21-21	86	11	23	7	0	1	14	33	.384	11	0	16	0	.343	2	0	0-0	28	57	2	.977
23 Aboites, Jordan	.250	8-3	8	1	2	0	0	1	1	5	.625	0	0	0	1	.250	0	3	0-0	10	8	1	.947
14 Ybarra,RJ	.218	18-13	55	6	12	2	0	1	4	17	.309	9	1	14	4	.338	0	0	0-2	15	1	2	.889
27 Cerbo, Zach	.176	12-3	17	2	3	1	0	0	2	4	.235	6	0	4	0	.391	0	1	0-0	19	2	1	.955
17 Dinatale, Dalton	.154	5-3	13	0	2	0	0	0	0	2	.154	0	0	2	0	.154	0	0	1-1	9	1	0	1.000
16 Shaps, Andrew	.000	14-0	4	1	0	0	0	0	0	0	.000	0	0	3	0	.000	0	0	0-0	1	0	0	1.000
10 Gerhart, Coltin	.000	3-1	3	0	0	0	0	0	0	0	.000	0	0	1	0	.000	0	0	0-0	1	0	0	1.000
24 Graybill, David	.000	5-0	0	2	0	0	0	0	0	0	.000	0	0	0	0	.000	0	0	0-0	2	0	1	.667
49 Kellogg,Ryan	.000	1-1	0	0	0	0	0	0	0	0	.000	0	0	0	0	.000	0	0	0-0	3	11	0	1.000
7 Erives,Eder	.000	1-0	0	0	0	0	0	0	0	0	.000	0	0	0	0	.000	0	0	0-0	0	0	0	.000
8 Martinez,Seth	.000	1-1	0	0	0	0	0	0	0	0	.000	0	0	0	0	.000	0	0	0-0	2	7	0	1.000
Totals	.290	21	724	116	210	44	5	11	101	297	.410	81	19	138	13	.373	8	16	16-30	572	229	20	.976
Opponents	.285	21	730	100	208	27	6	18	91	301	.412	75	20	148	14	.365	5	21	17-30	569	229	17	.979

LOB - Team (163), Opp (179). DPs turned - Team (17), Opp (16). IBB - Team (4), Allen, T 1, Woodmansee 1, Serven, B 1, Ybarra 1, Opp (6). Picked off - Snow, A 2, Allen, T 1, Sewald, J 1, Woodmansee 1.

(Pac-12 games only Sorted by Earned run avg)

ı							1						1				ı					
Player	era	w-l	app g	js	cg	sho	sv	ip	h	r	er	bb	so	2b	3b	hr	b/avg	wp	hp	bk s	ifa s	<u>sha</u>
47 Hingst,Ryan	0.00	0-0	1	0	0	0/0	0	1.2	0	0	0	2	2	0	0	0	.000	0	0	0	0	0
46 Lingos,Eli	1.93	1-0	3	0	0	0/0	0	4.2	2	1	1	2	3	0	0	0	.143	0	0	0	1	0
7 Erives,Eder	2.77	0-0	6	0	0	0/0	0	13.0	14	4	4	3	12	2	0	1	.286	0	2	0	0	2
49 Kellogg,Ryan	3.65	4-1	7	7	1	0/0	0	49.1	56	22	20	10	35	9	2	5	.289	7	1	0	0	4
26 Lilek,Brett	4.05	1-1	7	7	0	0/0	0	33.1	29	17	15	16	20	4	1	3	.244	2	6	1	1	4
8 Martinez, Seth	4.29	0-0	7	7	0	0/0	0	35.2	40	21	17	13	19	4	0	5	.288	5	2	0	0	5
32 Burr,Ryan	4.34	5-1	15	0	0	0/0	5	18.2	22	9	9	12	35	0	0	2	.301	1	3	3	0	3
24 Graybill,David	4.50	0-0	3	0	0	0/0	0	2.0	2	2	1	2	2	0	0	0	.286	0	3	0	1	1
23 Aboites, Jordan	4.66	2-0	7	0	0	0/0	0	9.2	14	6	5	6	4	3	0	1	.389	1	1	0	1	1
38 Melbostad, Eric	5.19	0-1	7	0	0	0/0	2	8.2	10	5	5	2	3	2	0	0	.286	1	2	0	0	0
15 Gillies, Darin	6.52	1-3	9	0	0	0/0	0	9.2	12	9	7	5	8	2	3	1	.300	2	0	0	1	0
36 Bueno, Hever	9.00	0-0	3	0	0	0/0	0	4.0	5	4	4	2	4	1	0	0	.313	0	0	0	0	1
16 Shaps,Andrew	0.00	0-0	1	0	0	0/0	0	0.1	0	0	0	0	1	0	0	0	.000	0	0	0	0	0
35 Baca,Tucker	0.00	0-0	1	0	0	0/0	0	0.0	2	0	0	0	0	0	0	0	1.000	0	0	0	0	0
Totals	4.15	14-7	21 2	21	1	0/0	7	190.2	208	100	88	75	148	27	6	18	.285	19	20	4	5	21
Opponents	4.79	7-14	21 2	21	1	1/1	2	189.2	210	116	101	81	138	44	5	11	.290	25	19	6	8	16

PB - Team (2), Serven, B 2, Opp (5). Pickoffs - Team (2), Martinez, S 1, Kellogg, R 1, Opp (5). SBA/ATT - Serven, B (14-23), Lilek, B (6-8), Martinez, S (3-6), Cerbo, Z (3-5), Burr, R (3-5), Kellogg, R (2-3), Aboites, J (1-3), Gillies, D (1-2), Melbostad, E (0-1), Lingos, E (0-1), Bueno, H (1-1).

Five -Time NCAA Champions (1965, 1967, 1969, 1977, 1981) 🖞 22 College World Series Appearances 🖞

2015 Sun Devil Baseball Individual Season/Career Summary for Arizona State (as of May 03, 2015) (All games Sorted by Batting avg)



Record: 29-15 Home: 21-8 Away: 8-7 Pac-12: 14-7

	Sb-Att	φ	24	4	7	ئ	2-5	44	15	4		-	က္	0	က	<u>_</u>	0	က္	0	Ç	o C	o c	>					SO	175	53	8	120	<u>8</u>	7	04 04 9	9	24	14	29	17	7	73	ာ	R
																																										75		V
			_				54												J																									
	Hbp						-						_															Ш														2 16		
	88	=	4	_	₩	≈	7	မ	2	4	4	-	•		ω	(,)		တ	C	_	, (- c	,					Ľ	4	7	8	7	157	. 7 1	₹,	,	4	`	×	7	4)	200	,	
	RB B	32	11	9	7	22	42	ဣ	7	8	89	Ξ	=	က	9	7	_	13	0	C	· C	o	>					I	77	46	106	179	310	_ 0	128	۲ i	6	22	99	13	4	37	1	
	품	7	19	_	0	∞	9	_	က	7	_	0	_	0	_	0	0	_	0	C	· C	o c	>					<u></u>	21.1	47.0	10.2	82.0	89.2	7.5	2.09	4.1	56.2	<u>1</u> 8.	63.2	18.2	6.2	30.0	ر د	
CAREER	38	က	7	_	_	0	_	က	∞	_	_	_	က	0	0	0	0	0	_			o c					REER	<u>ج</u>	37 12	_	0	- (0 (00		
S	5 B	9	35	Ω	∞	7	1	5	32	28	5	7	7	_	9	_	0	_	0	C	· C	o c	>				S				0	0	~ (<u> </u>	<u> </u>	<u> </u>	0	0	0	0	0	00	2	
	I	75	208	32	20	9	74	124	138	122	110	73	23	9	45	က	0	22	0	C	· C	o	>					Sho			_	_												
	~	56	129	16	56	20	40	98	93	6	61	∞	တ	∞	9	7	_	17	0	C	· C	o c	>					9		0												00		
	ΑB	29	91	96	89	9	263	Ξ	60	-54	22	20	03	26	74	22	9	2	0	C	· C	o c	>					o GS														← ~		
																			-	-		ې د	?					Ap		က	2		4	(, o		က		4	_		£ ,		
	G-GS	54-	191-1	34.	25-	93.6	72-68	124-10	161-1	131-1	118-1	29	47-	8	73.	16	7	47-:	_	_								×	14-7	1-€	2-0	8-14	26-5	<u></u>	ဘ (သု ())	ر ,	3-7	7-5	7	9	<u>-</u>	5	
	Avg	.323	.30	.333	.298	.285	.281	.302	.271	.288	.292	.260	.223	.231	.259	.120	000	.248	000	000		86	99.			(5)	<u>(</u>	ERA	2.82	3.06	3.82	4.65	3.54	3.86	3.30	4.15	6.04	4.91	3.96	5.30	5.40	4.80	7.70	
	-Att	ထု	တု	4	<u></u>	က္	က	-24		ကု	-7	<u>-</u>	7	으	<u></u>	<u>-</u>	<u></u>	으	으	9	9		7	0 :	ည	(a) o a in pourch	<u> </u>	SO	23	22	47	43	09	7	44	10	တ် :	4	<u>2</u>	17	7	ب 5	365	265
							32												0			,		7	7	יו מיני	<u> </u>	88	19	9	20	12	9	g		· C	4 (∞	Ξ	7	_	6 -	162	146
																			0	_		o c			3 365	٦																7 -		216
							15 0												0	<u> </u>	, -	-			162 3	, Co																5 -	`	
							34												0	C	· C	o c				All games Corted by	galla															52		
		2	7		· 0								_									o			31 16	_	₹	₾																
	3B HR	7	7	_	_	0	_	7	က	0	0	0	7	0	0	0	0	0	0	C	· C	o		4	14 3		NO		32.	24.2	90	36.		4. 5	ზ	4.	<u>(5</u>	<u>~</u>	6.	18.2	<u>ن</u>	14.0	396.	383.2
SEASON	2B	တ	15	2	∞	∞	73	2	2	တ	က	7	-	_	7	_	0	0	0	C	· C	o	0 0	ν	21		SEASON	જ	13	0	0	0	0	0	O	0	က	0	0	0	0	00	2 <u>6</u>	_ ∞
	Ŧ	46	54	32	40	49	22	21	40	33	14	12	15	9	တ	က	0	0	0	C	· C	o	ر د	401	404			Sho	0	0	0	0	0	0	O	0	0	0	0	0	0	00	>	, Z
	~						ල						4					7	0	_	· C	o c						පු	0	0	0	0	-	> (> 0	-	0	0	0	0	0	00	> -	. 2
	~	_									_	_		<i>,</i>	<u>م</u>		.			_					213			gs	0	0	7	က	7	> 9	2	0	0	က	0	0	7	← c	> 4	4
	AB	13,	156	െ	12	5	178	162	132	117	2	₩	39			22	9		Ü		,	o	754	2	1510			App	27	15	12	5	12	<u> </u>	7	<u>.</u> ح	Ξ,	∞	15	=	ဖ	7 °	ა 44	4
	6-68	38-36	43-41	34-27	39-33	43-40	44-44	43-43	43-38	39-32	19-13	26-11	27-17	20-5	29-8	16-6	21-0	8-0	7-	1-	- 0		7 44	44-44	44-44			M-L	7-2	<u>수</u>	2-0	2-4	<u>-</u> :	<u>-</u> ر	2-2	o .	- 6	3-2	2-5	-	<u></u>	000	29-15	15-29
	Avg	.351	.346	.333	.331	.327	.320	.315	.303	.289	.259	.250	.231	.231	.173	.120	000	000	000	000	000		000.	304 405	.268			ERA	3.06	3.28	3.41	3.72								5.30	5.40	7.71		5.07 1
																		П									_	_									Ì						-	
							37 Woodmansee, Colby	کر ک	Jake		Ę		_		her	_	>																			> .	ပ		_		_	400	<u>=</u>	
		avid	ever	drew	Sey	3rian	ansee	Sewald, Johnny	21 Peevyhouse,Jake	2	Dinatale, Dalton	ach	Aboites, Jordan	yan	9 Beall Christopher	Gerhart, Coltin	Shaps, Andrew	Graybill, David	Seth	Rvan	ייי לי יי מים	בַּל	Ē						an	der	.,Seth	arin -	,Ryan	cker	ett	Shaps, Andrew	Melbostad, Eric	Syan	Aboites, Jordan	i	Graybill, David	Bueno, Hever	׆ַ בַּ	
		28 Greer,David	20 Allen, Trever	4 Snow, Andrew	5 Bielek, Joey	6 Serven, Brian	oodm	⇒wald,	evyh	14 Ybarra,RJ	natale	Cerbo, Zach	oites.	lard.R	all.Ch	erhart.	Japs./	raybill,	rtinez	logo	32 Rurr Byan	7 Erivos Ede	\c2	S.	Opponents			<u>;</u>	32 Burr Ryan	7 Erives,Éder	8 Martinez, Seth	15 Gillies, Darin	<u>ال</u>	عة. . ا	Lilek, Brett	,sdbr	elbost	Hingst, Ryan	oites,	Lingos, Eli	raybill,	Bueno, Hever	בום מר	Opponents
	Player	28 G	20 A	4 Sn	5 Bie	e Se	37 W	18 S	21 PE	14 Y.	17 Di	27 Ce		25 Lil	9 Be	10 G	16 SF	24 Gr	8 Martinez.Seth	49 KF	32 B	7 Z		lotais	Oppo			Plaver	32 BL	7 Eri	8 Me	15 G	49 Kellogg,Ryan	35 E	79 FI	35 25 25 25 25 25 25 25 25 25 25 25 25 25	38 38	47 Hi	23 AŁ	46 Lir	24 G	88 89 90 90	Totals	Oppo



2015 GAMES SUMMARY

Score b Arizona Oppone	State	ngs	1 33 15	2 32 35	3 24 28	4 22 19	5 57 23	6 20 17	7 16 23	8 30 27	9 15 26	EX 6 0		otal 255 213
	1	Non-Col Hom Awa Net Da Nigh vs Lef	Overanference game y game utral sit game to game to game to game to game to starte	all ce ce ce ce ce ce ce ce ce ce ce ce ce	29-15 14-7 15-8 21-8 8-7 0-0 9-6 20-9	7 3 3 7) 5)				After	tı tı tı tı tı	eadin railin tie eadin railin tie eadin railin tie	9d 9 9d 9 9:	21-5 6-5 2-5 19-4 4-7 6-4 21-2 2-9 6-4
		2-Ru 5+Ru Extra	n game n game n game n game n inning Shutou	es es es Js	22-11 14-6 4-3 5-2 5-0	5 3 2)		Opi		Hit 0 1 . 2+ ent 0	hom nome	ne ru e run	n s	18-8 9-4 2-3 18-5
	S	Scoring		IS IS	1-6 11-4 13-5 4-0	5		- 1- 1		1 Mad	hom 2 [.] de 0 1	ne ru + HR error erro	n s s or	8-6 3-4 10-2 13-6
			3-5 rur 6-9 rur	IS IS	2-1 22-5 5-8 0-1	5 3				. mad	le 0 1	erro	rs or	6-7 10-7 9-4 10-4
	Ор	red in 19 op. score Sco Opp. sco	ed in 1: ores fir:	st st	15-6 3-5 18-7 11-8	5 7		(O Out-	ut-hit hit by Hi	opp	onen onen e tie	nţ	20-5 8-8 1-2
Record Runs W-L	when 0 0-2	team s 1 0-1	cores: 2 1-3	3 0-0	4 4-		5 7-1	6- 6-		7 6-1	8 -0		9 1-0	10+ 4-0
Record Runs W-L	when 0 0-0	oppone 1 1-1	ent sco 2 1-0	r es: 3 11-2	4 7-		5 4-2	6 4-		7 1-4	8 0-		9 0-2	10+ 0-1
Record Inn. W-L	when 1 14-3	2	3	4 13-6	5 20-		6 21-5	7 19		8 21-2				
Record Inn. W-L	when 1 2-4	trailing 2 6-7	afte r 3 7-7	4 8-6	5 5-		6 6-5	7 4-	_	8 2-9				
Record Inn. W-L	when 1 13-8	tied aft 2 8-3	t er: 3 8-3	4 8-3	5 4-		6 2-5	7 6-		8 6-4				
Current Longest Longest	winning	g streak	(: 5											
								\						

Five -Time NCAA Champions (1965, 1967, 1969, 1977, 1981)
22 College World Series Appearances
21 Conference Championships
120 All-Americans
14 National Players of the Year
8 College Baseball Hall of Fame Members
400 Major League Baseball Draft Picks
102 Major Leaguers
49 Major League Baseball First-Round Draft Picks

Home attendance: 88983 (28 dates avg = 3177)





2015 MISC. HITTING STATS

Multiple Hit Games	2	3	4	5+	Total	Multiple RBI Games	2	3	4	5+	Total
37 Woodmansee,Colby	16	3	-	-	19	37 Woodmansee,Colby	7	1	1	-	9
20 Allen,Trever	14	2	-	-	16	14 Ybarra,RJ	5	1	-	-	6
18 Sewald, Johnny	8	5	-	-	13	4 Snow, Andrew	5	1	-	-	6
6 Serven,Brian	6	5	-	1	12	6 Serven,Brian	3	-	-	2	5
28 Greer, David	8	4	-	-	12	28 Greer, David	2	2	-	-	4
5 Bielek,Joey	5	6	-	-	11	21 Peevyhouse,Jake	3	1	-	-	4
21 Peevyhouse,Jake	7	2	-	-	9	20 Allen, Trever	3	1	-	-	4
14 Ybarra,RJ	3	3	1	-	7	9 Beall,Christopher	3	-	-	-	3
4 Snow, Andrew	6	1	-	-	7	18 Sewald, Johnny	1	1	-	-	2
17 Dinatale, Dalton	4	-	-	-	4	5 Bielek,Joey	2	-	-	-	2
23 Aboites, Jordan	3	-	-	-	3	27 Cerbo, Zach	1	1	-	-	2
27 Cerbo,Zach	3	-	-	-	3	17 Dinatale, Dalton	1	-	-	-	1
9 Beall,Christopher	1	-	-	-	1	23 Aboites, Jordan	1	-	-	-	1
TEAM	84	31	1	1	117	TEAM	37	9	1	2	49

Hitting Streaks	Longest	Current	Reached Base Streaks Longe	st Current
20 Allen,Trever	18	5	18 Sewald, Johnny 26	26
28 Greer,David	13	1	20 Allen,Trever 21	5
4 Snow, Andrew	13	-	4 Snow, Andrew 20	-
6 Serven, Brian	10	2	14 Ybarra,RJ 15	2
37 Woodmansee, Colby	8	1	21 Peevyhouse, Jake 15	15
21 Peevyhouse, Jake	8	8	37 Woodmansee, Colby 14	1
5 Bielek,Joey	7	-	28 Greer, David 13	2
18 Sewald, Johnny	7	5	6 Serven, Brian 12	2
14 Ybarra,RJ	5	2	5 Bielek, Joey 8	8
23 Aboites, Jordan	4	1	17 Dinatale, Dalton 5	1
17 Dinatale, Dalton	4	1	27 Cerbo, Zach 4	-
25 Lillard,Ryan	3	1	23 Aboites, Jordan 4	1
27 Cerbo, Zach	3	-	10 Gerhart, Coltin 3	-
9 Beall, Christopher	2	-	25 Lillard, Ryan 3	1
10 Gerhart, Coltin	1	-	9 Beall, Christopher 2	-
·			32 Burr,Ryan 1	1

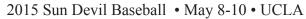


2015 TEAM-BY-GAME - BATTING

Date	Opponent	ab	r	h	rbi	2b	3b	hr	tb	bb	ibb	sb	cs	hbp	sac	sf	gdp	k	ро	а	е	lob	avg
Feb 13	OKLAHOMA STATE	41	4	12	4	2	0	1	17	2	1	2	0	1	0	0	0	12	30	7	0	13	.293
Feb 14	OKLAHOMA STATE	28	5	8	5	1	1	0	11	3	0	0	2	1	1	2	1	2	27	14	1	6	.290
Feb 15	OKLAHOMA STATE	37	8	12	8	3	0	2	21	4	0	0	0	0	0	1	1	6	27	11	1	7	.302
Feb 18	OKLAHOMA	39	7	15	7	2	0	0	17	2	0	1	0	0	0	0	0	6	27	7	1	10	.324
Feb 20	TCU	30	0	3	0	0	1	0	5	1	0	0	0	0	0	0	0	5	27	12	2	4	.286
Feb 21	TCU	28	7	7	7	1	0	1	11	1	0	0	0	2	2	2	0	2	27	9	2	4	.281
Feb 22	TCU	32	2	8	2	2	0	2	16	2	0	1	1	1	0	0	0	7	27	11	2	6	.277
Feb 26	CSU BAKERSFIELD	30	5	10	5	1	0	1	14	5	2	1	0	0	0	1	2	2	27	8	1	7	.283
Feb 27	CSU BAKERSFIELD	36	4	10	2	3	0	1	16	5	0	0	1	0	0	0	2	6	27	14	2	10	.282
Feb 27	PURDUE	41	15	17	14	2	1	0	21	3	0	2	0	0	1	1	0	5	27	9	2	7	.298
Feb 28	GONZAGA	32	5	13	3	2	0	0	15	1	0	1	2	0	0	1	3	3	27	11	0	5	.307
Mar 06	LONG BEACH STATE	33	6	13	6	4	1	0	19	1	0	1	0	1	0	0	2	5	27	11	1	5	.314
Mar 07	LONG BEACH STATE	33	2	8	2	0	0	0	8	3	0	1	1	1	1	0	0	9	27	17	0	9	.309
Mar 08	LONG BEACH STATE	33	9	9	9	0	1	1	14	3	0	2	1	2	0	0	0	5	27	12	1	5	.307
Mar 11	UNLV	31	5	11	5	0	1	0	13	3	0	1	0	2	1	1	0	3	27	8	0	9	.310
*Mar 13	OREGON STATE	31	0	8	0	1	0	0	9	1	1	0	1	1	1	0	0	3	27	11	2	7	.307
*Mar 14	OREGON STATE	37	4	13	4	3	1	0	18	2	0	0	0	2	1	0	1	5	27	14	0	12	.309
*Mar 15	OREGON STATE	30	7	7	7	0	0	0	7	7	0	0	1	1	1	0	1	2	27	16	1	8	.306
Mar 18	NEW MEXICO	30	4	8	4	1	0	0	9	4	0	2	0	0	0	1	1	5	27	7	2	7	.304
*Mar 20	at Oregon	33	7	8	5	1	0	0	9	9	0	1	1	4	2	0	1	9	30	7	1	11	.301
*Mar 21	at Oregon	30	2	5	1	0	0	0	5	4	0	2	0	2	2	0	1	8	27	8	0	9	.295
*Mar 22	at Oregon	31	1	6	1	1	0	0	7	1	0	0	1	0	0	1	1	10	24	8	2	5	.291
*Mar 27	STANFORD	34	7	12	7	4	0	0	16	7	0	1	0	1	1	2	1	2	27	12	1	12	.293
*Mar 28	STANFORD	27	6	10	5	3	1	0	15	5	0	1	4	1	1	1	1	2	27	14	0	5	.296
*Mar 29	STANFORD	36	14	14	12	0	0	3	23	9	0	0	0	0	0	0	1	3	27	13	1	7	.300
Mar 31	NEW MEXICO STATE	34	7	11	7	2	1	2	21	4	0	3	0	1	0	1	0	9	27	9	1	9	.301
*Apr 02	at Utah	43	5	7	4	1	1	1	13	4	0	3	0	0	0	0	0	7	36	14	1	6	.294
*Apr 03	at Utah	35	5	9	4	2	0	1	14	4	0	1	0	0	1	0	0	8	24	15	2	8	.293
*Apr 04	at Utah	42	6	12	4	3	1	0	17	3	1	0	2	1	0	0	0	11	30	13	2	10	.293
Apr 07	at UNLV	38	6	13	5	2	0	0	15	5	0	1	1	1	0	0	1	6	24	2	1	11	.295
*Apr 11	ARIZONA	34	5	14	5	2	0	1	19	1	0	1	0	0	2	1	1	4	27	8	0	8	.298
*Apr 12	ARIZONA	34	13	16	10	6	0	0	22	6	0	1	0	1	1	1	0	3	27	11	1	6	.304
*Apr 13	ARIZONA	34	2	9	2	1	0	0	10	4	0	2	0	0	0	1	1	10	27	9	0	10	.303
*Apr 17	at Washington	38	7	11	6	4	0	1	18	2	0	1	1	0	0	0	1	10	24	7	1	6	.302
*Apr 18	at Washington	32	4	7	4	2	1	1	14	1	0	0	1	0	0	0	0	11	27	10	2	2	.300
*Apr 19	at Washington	41	6	12	6	4	0	1	19	4	1	1	0	1	1	0	0	11	30	13	1	11	.300
Apr 22	at Arizona	37	6	13	5	2	0	0	15	0	0	1	1	0	1	2	0	8	27	13	0	7	.301
Apr 24	TENNESSEE TECH	34	6	10	6	0	0	0	10	4	0	2	1	1	0	0	0	6	27	7	2	9	.301
Apr 25	TENNESSEE TECH	34	4	9	4	2	0	2	17	4	0	2	2	0	0	0	0	6	27	11	2	7	.300
Apr 26	TENNESSEE TECH	41	16	18	16	7	1	0	27	5	0	2	0	1	0	1	1	5	27	9	0	8	.304
Apr 28	at Arizona	41	6	13	5	4	1	0	19	0	0	1	0	0	0	2	1	4	24	10	1	10	.305
*May 01	at California	33	5	7	5	2	0	1	12	1	0	1	1	2	0	0	0	12	27	4	0	4	.302
*May 02	at California	37	4	13	3	2	0	0	15	1	1	0	1	1	0	0	0	4	26	14	1	8	.304
*May 03	at California	32	6	10	6	2	0	1	15	5	0	0	0	1	2	1	2	3	24	8	1	8	.304
Totals	at Jamoinia	1517	255	461	232	87	14	24	648	146		43	27	34	23	24	28		1190	458	45	338	.304

Five -Time NCAA Champions (1965, 1967, 1969, 1977, 1981) 22 College World Series Appearances 21 Conference Championships 120 All-Americans 14 National Players of the Year 38 College Baseball Hall of Fame Members 400 Major League Baseball Draft Picks 102 Major Leaguers 49 Major League Baseball First-Round Draft Picks







2015 TEAM-BY-GAME - PITCHING

Feb 13 OKLAHOMA STATE 10.0 7 3 3 7 13 2 0 0 2 1 0 0 4-3 1-0 Feb 14 OKLAHOMA STATE 9.0 11 3 3 4 8 3 0 0 0 0 2 0 5-3 2-0 Feb 15 OKLAHOMA STATE 9.0 10 9 9 7 11 3 1 1 1 0 2 0 0 8-9 2-1 Feb 18 OKLAHOMA 9.0 5 4 1 2 7 1 0 1 0 0 0 0 7-4 3-1 Feb 20 TCU 9.0 8 3 2 2 10 1 1 0 0 0 0 7-6 4-2 Feb 21 TCU 9.0 9 3 1 4 12 0 1 0 <th>0 1 1 2 2 3 3 3 3 3 4</th> <th>2.70 2.84 4.82 3.89 3.52 3.76 3.38 3.21 3.40 3.56</th>	0 1 1 2 2 3 3 3 3 3 4	2.70 2.84 4.82 3.89 3.52 3.76 3.38 3.21 3.40 3.56
Feb 15 OKLAHOMA STATE 9.0 10 9 9 7 11 3 1 1 1 0 2 0 0 8-9 2-1 Feb 18 OKLAHOMA 9.0 5 4 1 2 7 1 0 1 0 0 0 0 7-4 3-1 Feb 20 TCU 9.0 8 3 2 2 10 1 1 0 0 0 0 7-4 3-1 Feb 21 TCU 9.0 10 6 5 0 10 2 0 1 1 0 0 0 0 7-6 4-2 Feb 22 TCU 9.0 9 3 1 4 12 0 1 0 0 0 0 0 7-6 4-2 Feb 26 CSU BAKERSFIELD 9.0 6 4 2 1 13 1 0	1 2 2 3 3 3 3 3 3	4.82 3.89 3.52 3.76 3.38 3.21 3.40
Feb 18 OKLAHOMA 9.0 5 4 1 2 7 1 0 1 0 0 0 0 0 7-4 3-1 Feb 20 TCU 9.0 8 3 2 2 10 1 1 0 0 0 1 1 0 0-3 3-2 Feb 21 TCU 9.0 10 6 5 0 10 2 0 1 1 0 0 0 0 7-6 4-2 Feb 22 TCU 9.0 9 3 1 4 12 0 1 0 0 0 0 1 0 2-3 4-3 Feb 26 CSU BAKERSFIELD 9.0 6 4 2 1 13 1 1 0 0 0 0 5-4 5-3 Feb 27 CSU BAKERSFIELD 9.0 8 5 5 6 11	2 2 3 3 3 3 3	3.89 3.52 3.76 3.38 3.21 3.40
Feb 20 TCU 9.0 8 3 2 2 10 1 1 0 0 0 1 1 0 0-3 3-2 Feb 21 TCU 9.0 10 6 5 0 10 2 0 1 1 0 0 0 0 7-6 4-2 Feb 22 TCU 9.0 9 3 1 4 12 0 1 0 0 0 0 1 0 2-3 4-3 Feb 26 CSU BAKERSFIELD 9.0 6 4 2 1 13 1 1 0 0 0 1 0 0 5-4 5-3 Feb 27 CSU BAKERSFIELD 9.0 12 7 5 3 10 1 0 1 3 0 0 0 1 4-7 5-4 Feb 27 PURDUE 9.0 8 5 5 6 11 1 0 0 3 0 2 0 0 15-5	2 3 3 3 3 3	3.52 3.76 3.38 3.21 3.40
Feb 21 TCU 9.0 10 6 5 0 10 2 0 1 1 0 0 0 0 7-6 4-2 Feb 22 TCU 9.0 9 3 1 4 12 0 1 0 0 0 1 0 2-3 4-3 Feb 26 CSU BAKERSFIELD 9.0 6 4 2 1 13 1 1 0 0 0 1 0 0 5-4 5-3 Feb 27 CSU BAKERSFIELD 9.0 12 7 5 3 10 1 0 1 3 0 0 0 1 4-7 5-4 Feb 27 PURDUE 9.0 8 5 5 6 11 1 0 0 3 0 2 0 0 15-5 6-4 Feb 28 GONZAGA 9.0 11 2 2 0 7 0 0 2 2 1 0 3 0 5-2 7-	3 3 3 3 3	3.76 3.38 3.21 3.40
Feb 22 TCU 9.0 9 3 1 4 12 0 1 0 0 0 1 0 2-3 4-3 Feb 26 CSU BAKERSFIELD 9.0 6 4 2 1 13 1 1 0 0 0 1 0 0 5-4 5-3 Feb 27 CSU BAKERSFIELD 9.0 12 7 5 3 10 1 0 1 3 0 0 0 1 4-7 5-4 Feb 27 PURDUE 9.0 8 5 5 6 11 1 0 0 3 0 2 0 0 15-5 6-4 Feb 28 GONZAGA 9.0 11 2 2 0 7 0 0 2 2 1 0 3 0 5-2 7-4	3 3 3 3	3.38 3.21 3.40
Feb 26 CSU BAKERSFIELD 9.0 6 4 2 1 13 1 1 0 0 0 1 0 0 5-3 Feb 27 CSU BAKERSFIELD 9.0 12 7 5 3 10 1 0 1 3 0 0 0 1 4-7 5-4 Feb 27 PURDUE 9.0 8 5 5 6 11 1 0 0 3 0 2 0 0 15-5 6-4 Feb 28 GONZAGA 9.0 11 2 2 0 7 0 0 2 2 1 0 3 0 5-2 7-4	3 3 3	3.21 3.40
Feb 27 CSU BAKERSFIELD 9.0 12 7 5 3 10 1 0 1 3 0 0 0 1 4-7 5-4 Feb 27 PURDUE 9.0 8 5 5 6 11 1 0 0 3 0 2 0 0 15-5 6-4 Feb 28 GONZAGA 9.0 11 2 2 0 7 0 0 2 2 1 0 3 0 5-2 7-4	3	3.40
Feb 27 PURDUE 9.0 8 5 5 6 11 1 0 0 3 0 2 0 0 15-5 6-4 Feb 28 GONZAGA 9.0 11 2 2 0 7 0 0 2 2 1 0 3 0 5-2 7-4	3	
Feb 28 GONZAGA 9.0 11 2 2 0 7 0 0 2 2 1 0 3 0 5-2 7-4		3.56
	4	
Mar 06 LONG BEACH STATE 9.0 6 4 4 3 13 0 0 1 2 0 0 1 0 6-4 8-4		3.42
	5	3.47
Mar 07 LONG BEACH STATE 9.0 8 4 4 3 10 0 1 1 1 0 0 0 1 2-4 8-5	5	3.51
Mar 08 LONG BEACH STATE 9.0 5 3 3 3 9 3 0 0 0 0 1 0 0 9-3 9-5	5	3.47
Mar 11 UNLV 9.0 7 4 4 4 9 0 0 0 2 0 0 0 5-4 10-5	6	3.51
*Mar 13 OREGON STATE 9.0 5 1 0 4 4 1 0 0 1 0 0 1 0 0-1 10-6	6	3.29
*Mar 14 OREGON STATE 9.0 13 3 3 1 7 1 1 0 1 0 0 0 4-3 11-6	6	3.27
*Mar 15 OREGON STATE 9.0 10 4 4 4 6 1 0 0 1 2 1 2 0 7-4 12-6	7	3.31
Mar 18 NEW MEXICO 9.0 6 3 1 3 7 1 0 0 0 0 1 0 4-3 13-6	8	3.19
*Mar 20 at Oregon 10.0 13 6 5 6 12 3 0 1 0 0 3 0 0 7-6 14-6	9	3.26
*Mar 21 at Oregon 9.0 3 1 1 2 7 1 0 0 0 0 0 0 2-1 15-6	9	3.16
*Mar 22 at Oregon 8.0 8 5 4 3 6 1 1 0 0 0 1 0 0 1-5 15-7	9	3.21
*Mar 27 STANFORD 9.0 13 6 2 5 6 1 1 0 3 0 0 3 1 7-6 16-7	9	3.16
*Mar 28 STANFORD 9.0 9 3 3 4 5 2 0 0 1 0 1 1 0 6-3 17-7	10	3.15
*Mar 29 STANFORD 9.0 9 6 6 6 6 0 0 0 0 1 1 0 14-6 18-7	11	3.27
Mar 31 NEW MEXICO STATE 9.0 5 3 2 3 15 1 0 0 0 0 2 1 0 7-3 19-7	11	3.22
*Apr 02 at Utah 12.0 8 3 3 5 9 0 0 1 1 0 1 0 2 5-3 20-7	11	3.17
*Apr 03 at Utah 8.0 13 6 5 3 7 3 0 1 2 0 3 1 0 5-6 20-8	11	3.25
*Apr 04 at Utah 10.0 4 5 3 7 12 1 1 1 0 0 3 0 1 6-5 21-8	11	3.23
Apr 07 at UNLV 8.0 12 7 6 3 8 3 0 0 1 1 2 0 0 6-7 21-9	11	3.33
*Apr 11 ARIZONA 9.0 8 4 4 3 7 4 0 0 2 0 0 0 5-4 22-9	11	3.35
*Apr 12 ARIZONA 9.0 14 7 6 2 8 2 0 2 3 0 1 1 0 13-7 23-9	12	3.43
*Apr 13 ARIZONA 9.0 9 7 7 7 8 0 0 2 0 0 1 3 1 2-7 23-10		3.54
*Apr 17 at Washington 8.0 10 9 9 2 4 1 0 3 0 0 1 0 0 7-9 23-1		3.71
*Apr 18 at Washington 9.0 9 3 2 2 9 1 0 0 1 0 0 0 4-3 24-1		3.66
*Apr 19 at Washington 10.0 11 5 5 3 11 1 0 3 2 1 2 0 0 6-5 25-1		3.69
Apr 22 at Arizona 9.0 7 5 5 8 8 2 0 0 2 0 0 1 0 6-5 26-1		3.72
Apr 24 TENNESSEE TECH 9.0 7 3 1 3 10 1 0 0 0 0 0 0 6-3 27-17		3.65
Apr 25 TENNESSEE TECH 9.0 10 7 4 4 4 2 1 1 2 0 0 1 1 4-7 27-12		3.66
Apr 26 TENNESSEE TECH 9.0 6 4 4 7 9 1 0 1 1 0 0 2 0 16-4 28-12		3.67
Apr 28 at Arizona 8.0 20 17 17 7 3 1 2 3 0 0 2 0 0 6-17 28-13		4.00
*May 01 at California 9.0 15 3 3 3 6 0 0 1 1 1 0 1 0 5-3 29-13		3.98
*May 02 at California 8.2 10 5 5 2 4 1 1 2 0 0 0 2 1 4-5 29-14		4.01
*May 03 at California 8.0 14 8 8 1 4 2 1 1 0 0 1 1 0 6-8 29-15		4.11
Totals 396.2 404 213 181 162 365 57 14 31 42 7 33 31 9 255-213 29-15		4.11



2015 GAME HIGHS

TEAM GAME HIGHS

INDIVIDUAL GAME HIGHS

Ba		

Batting

Sewald, Johnny at Utah (Apr 02, 2015)

Ybarra, RJ vs Stanford (Mar 28, 2015)

Fieldina

16 - Bielek, Joey vs Oregon State (Mar 15, 2015)

Lillard, Ryan vs Purdue (Feb 27, 2015)

Pitchina

Serven, Brian vs Tennessee Tech (Apr 26, 2015)

Woodmansee, Colby vs New Mexico (Mar 18, 2015)

Snow, Andrew at California (May 01, 2015)

Serven, Brian at Washington (Apr 19, 2015)

			5
At bats: Runs scored: Hits: RBIs: Doubles: Triples: Home runs: Total bases: Walks:	43 - at Utah (Apr 02, 2015) 16 - vs Tennessee Tech (Apr 26, 2015) 18 - vs Tennessee Tech (Apr 26, 2015) 16 - vs Tennessee Tech (Apr 26, 2015) 7 - vs Tennessee Tech (Apr 26, 2015) 1 - (14 times) 3 - vs Stanford (Mar 29, 2015) 27 - vs Tennessee Tech (Apr 26, 2015) 9 - at Oregon (Mar 20, 2015) 9 - vs Stanford (Mar 29, 2015)	At bats: Runs scored: Hits: RBIs: Doubles: Triples: Home runs: Total bases:	6 - (4 times) 4 - Ybarra,RJ vs Purdue (Feb 27, 2015) 4 - Serven,Brian vs Stanford (Mar 29, 2015) 5 - Serven,Brian vs Stanford (Mar 29, 2015) 6 - Serven,Brian vs Tennessee Tech (Apr 26, 2015) 2 - (4 times) 1 - (14 times) 2 - Serven,Brian vs Stanford (Mar 29, 2015) 11 - Serven,Brian vs Stanford (Mar 29, 2015)
Strikeouts:	12 - vs Oklahoma State (Feb 13, 2015) 12 - at California (May 01, 2015)	Walks: Strikeouts:	3 - (5 times) 3 - (7 times)
Sac hits:	2 - (5 times)	Sac hits:	2 - Aboites, Jordan vs TCU (Feb 21, 2015)
Sac flies:	2 - (5 times)		2 - Snow,Andrew at Oregon (Mar 20, 2015)
Stolen bases:	3 - vs New Mexico State (Mar 31, 2015)		2 - Aboites, Jordan at California (May 03, 2015)
	3 - at Utah (Apr 02, 2015)	Sac flies:	1 - (24 times)
Hit by pitch:	4 - at Oregon (Mar 20, 2015)	Stolen bases:	2 - Sewald, Johnny vs New Mexico State (Mar 31, 2015)

Hit by pitch:

Runners LOB:

Putouts:

Assists:

Errors:

Passed balls:

Caught stealing:

4 - vs Stanford (Mar 28, 2015) Caught stealing: Runners LOB: vs Oklahoma State (Feb 13, 2015) 13 vs Gonzaga (Feb 28, 2015) Hit into DP:

Fielding

at Utah (Apr 02, 2015)

vs Long Beach State (Mar 07, 2015) Assists: 17 Errors:

(13 times) Passed balls: (6 times) 1

Innings pitched: 12.0 - at Utah (Apr 02, 2015)

17 -

Putouts:

Runs allowed:

DPs turned: vs Gonzaga (Feb 28, 2015)

vs Stanford (Mar 27, 2015) vs Arizona (Apr 13, 2015)

at Arizona (Apr 28, 2015)

Pitching

Innings pitched: 9.0 - Kellogg,Ryan at Oregon (Mar 21, 2015) Runs allowed: Burr, Ryan vs Arizona (Apr 13, 2015)

(4 times)

1 - (6 times)

Burr, Ryan vs Arizona (Apr 13, 2015)

6 - Martinez, Seth at Washington (Apr 17, 2015)

Walks allowed: - Lilek, Brett vs Oklahoma State (Feb 13, 2015)

- Lilek, Brett at Utah (Apr 04, 2015) Graybill, David at Arizona (Apr 22, 2015)

Martinez, Seth vs CSU Bakersfield (Feb 26, 2015) Strikeouts: Hits allowed: 11 -Kellogg, Ryan at Utah (Apr 03, 2015)

Doubles allowed: Kellogg, Ryan at Utah (Apr 03, 2015)

Triples allowed: (14 times)

Homers allowed: 3 - Martinez, Seth at Washington (Apr 17, 2015)

Wild pitches: (6 times)

Lilek, Brett at Utah (Apr 04, 2015) Hit batters:

at Arizona (Apr 28, 2015) Earned runs: 17 -Martinez, Seth at Washington (Apr 17, 2015) Walks allowed: at Arizona (Apr 22, 2015) Earned runs: vs New Mexico State (Mar 31, 2015) 15

Strikeouts:

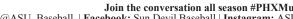
Hits allowed: at Arizona (Apr 28, 2015) vs Arizona (Apr 11, 2015) Doubles allowed: at Arizona (Apr 28, 2015) Triples allowed:

at Washington (Apr 17, 2015) Homers allowed: at Washington (Apr 19, 2015)

- at Arizona (Apr 28, 2015) Wild pitches: (4 times)

Hit batters: at Oregon (Mar 20, 2015) at Utah (Apr 03, 2015) at Utah (Apr 04, 2015)

> Five -Time NCAA Champions (1965, 1967, 1969, 1977, 1981) 🖞 22 College World Series Appearances 🖞 21 Conference Championships 120 All-Americans V 14 National Players of the Year V 8 College Baseball Hall of Fame Members





2015 RESULTS

Date	Opponent		Score	Inns	Overall	Pac-12	Pitcher of record	Attend	Time
Feb 13, 2015	#5 OKLAHOMA STATE	W	4-3	(10)	1-0-0	0-0-0	Burr,R (W 1-0)	4253	4:03
Feb 14, 2015	#5 OKLAHOMA STATE	W	5-3	9	2-0-0	0-0-0	Kellogg,R (W 1-0)	2878	2:48
Feb 15, 2015	#5 OKLAHOMA STATE	L	8-9	9	2-1-0	0-0-0	Gillies,D (L 0-1)	3229	3:40
Feb 18, 2015	OKLAHOMA	W	7-4	9	3-1-0	0-0-0	Baca,T (W 1-0)	2235	2:48
Feb 20, 2015	#1 TCU	L	0-3	9	3-2-0	0-0-0	Lilek,B (L 0-1)	4077	2:29
Feb 21, 2015	#1 TCU	W	7-6	9	4-2-0	0-0-0	Kellogg,R (W 2-0)	3559	2:35
Feb 22, 2015	#1 TCU	L	2-3	9	4-3-0	0-0-0	Aboites,J (L 0-1)	3112	2:58
\$ Feb 26, 2015	CSU BAKERSFIELD	W	5-4	9	5-3-0	0-0-0	Burr,R (W 2-0)	2101	2:39
\$Feb 27, 2015	CSU BAKERSFIELD-1	L	4-7	9	5-4-0	0-0-0	Hingst,R (L 0-1)	-	2:55
\$ Feb 27, 2015	PURDUE-2	W	15-5	9	6-4-0	0-0-0	Erives,E (W 1-0)	3000	3:15
\$Feb 28, 2015	GONZAGA	W	5-2	9	7-4-0	0-0-0	Kellogg,R (W 3-0)	2428	2:16
Mar 06, 2015	LONG BEACH STATE	W	6-4	9	8-4-0	0-0-0	Martinez,S (W 1-0)	3030	2:43
Mar 07, 2015	LONG BEACH STATE	L	2-4	9	8-5-0	0-0-0	Aboites,J (L 0-2)	3013	3:13
Mar 08, 2015	LONG BEACH STATE	W	9-3	9	9-5-0	0-0-0	Lilek,B (W 1-1)	2582	3:09
Mar 11, 2015	UNLV	W	5-4	9	10-5-0	0-0-0	Hingst,R (W 1-1)	2612	2:42
* Mar 13, 2015	#24 OREGON STATE	L	0-1	9	10-6-0	0-1-0	Gillies,D (L 0-2)	3835	2:39
* Mar 14, 2015	#24 OREGON STATE	W	4-3	9	11-6-0	1-1-0	Burr,R (W 3-0)	3829	3:06
* Mar 15, 2015	#24 OREGON STATE	W	7-4	9	12-6-0	2-1-0	Aboites,J (W 1-2)	3065	3:51
Mar 18, 2015	NEW MEXICO	W	4-3	9	13-6-0	2-1-0	Gillies,D (W 1-2)	2826	2:48
* Mar 20, 2015	at #15 Oregon	W	7-6	(10)	14-6-0	3-1-0	Burr,R (W 4-0)	1044	4:19
* Mar 21, 2015	at #15 Oregon	W	2-1	9	15-6-0	4-1-0	Kellogg,R (W 4-0)	1064	2:22
* Mar 22, 2015	at #15 Oregon	L	1-5	9	15-7-0	4-2-0	Lilek,B (L 1-2)	939	2:36
* Mar 27, 2015	STANFORD	W	7-6	9	16-7-0	5-2-0	Aboites,J (W 2-2)	4007	2:57
* Mar 28, 2015	STANFORD	W	6-3	9	17-7-0	6-2-0	Kellogg,R (W 5-0)	3604	2:46
* Mar 29, 2015	STANFORD	W	14-6	9	18-7-0	7-2-0	Lilek,B (W 2-2)	2463	3:13
Mar 31, 2015	NEW MEXICO STATE	W	7-3	9	19-7-0	7-2-0	Hingst,R (W 2-1)	2255	2:43
* Apr 02, 2015	at Utah	W	5-3	(12)	20-7-0	8-2-0	Lingos,E (W 1-0)	941	3:55
* Apr 03, 2015	at Utah	L	5-6	9	20-8-0	8-3-0	Kellogg,R (L 5-1)	1369	2:59
* Apr 04, 2015	at Utah	W	6-5	(10)	21-8-0	9-3-0	Burr,R (W 5-0)	1292	3:45
Apr 07, 2015	at UNLV	L	6-7	9	21-9-0	9-3-0	Lingos,E (L 1-1)	1353	3:08
* Apr 11, 2015	#24 ARIZONA	W	5-4	9	22-9-0	10-3-0	Burr,R (W 6-0)	6247	3:03
* Apr 12, 2015	#24 ARIZONA	W	13-7	9	23-9-0	11-3-0	Kellogg,R (W 6-1)	4502	3:06
* Apr 13, 2015	ARIZONA	L	2-7	9	23-10-0	11-4-0	Burr,R (L 6-1)	3301	3:08
* Apr 17, 2015	at Washington	L	7-9	9	23-11-0	11-5-0	Melbostad,E (L 0-1)	785	2:30
* Apr 18, 2015	at Washington	W	4-3	9	24-11-0	12-5-0	Kellogg,R (W 7-1)	956	2:20
* Apr 19, 2015	at Washington	W	6-5	(10)	25-11-0	13-5-0	Burr,R (W 7-1)	1286	3:26
Apr 22, 2015	at Arizona	W	6-5	9	26-11-0	13-5-0	Hingst,R (W 3-1)	4184	3:17
Apr 24, 2015	TENNESSEE TECH	W	6-3	9	27-11-0	13-5-0	Martinez,S (W 2-0)	2288	2:29
Apr 25, 2015	TENNESSEE TECH	L	4-7	9	27-12-0	13-5-0	Burr,R (L 7-2)	2548	2:50
Apr 26, 2015	TENNESSEE TECH	W	16-4	9	28-12-0	13-5-0	Lilek,B (W 3-2)	2104	3:06
Apr 28, 2015	at Arizona	L	6-17	9	28-13-0	13-5-0	Hingst,R (L 3-2)	2813	3:21
* May 01, 2015	at #13 California	W	5-3	9	29-13-0	14-5-0	Gillies,D (W 2-2)	1234	2:50
* May 02, 2015	at #13 California	L	4-5	9	29-14-0	14-6-0	Gillies,D (L 2-3)	1247	2:21
* May 03, 2015	at #13 California	L	6-8	9	29-15-0	14-7-0	Gillies,D (L 2-4)	1728	3:13

* - Conference dame

 $\label{lem:conversation all season \#PHXMuni} \textbf{Twitter: @ASU_Baseball | Facebook: Sun Devil Baseball | Instagram: ASU_Baseball | www.thesundevils.com}$

2015 Sun Devil Baseball • May 8-10 • UCLA

						PIT	CH	ERS'	APPE	ARANCE	S		* - S	TART			Ψ'
#23 Jo	ordan Aboites								3/8	Long Beach St	ND	1.0	1	1	1	1	0
Date	Opponent	Result	IP	Н	R	ER	BB	so	3/20	at #15 Oregon	ND	2.2	2	0	0	1	2
2/14	#5 Oklahoma St	Н	2.2	3	0	0	0	2	3/27	Stanford	ND	1.0	2	0	0	1	0
2/18	Oklahoma	H	1.0	0	0	0	0	1	3/31 4/11	New Mexico State Arizona	ND ND	0.2 2.2	0	0 1	0 1	0	1 3
2/22	#1 TCU CSU Bakersfield	L ND	1.2 0.0	2 1	1	1 0	1 0	3	4/11	at Washington	ND	3.0	2	1	1	0	5
2/26 2/27	CSU Bakersfield	ND ND	2.0	3	1	1	2	2	4/24	Tennessee Tech	H	3.2	2	0	0	1	4
3/7	Long Beach St	L	1.0	1	1	1	0	1	4/26	Tennessee Tech	ND	1.0	0	0	0	0	2
3/15	#24 Oregon St	W	4.0	5	2	2	1	2	5/1	at Cal	ND	2.0	4	1	1	0	1
3/20	at #15 Oregon	ND	1.1	4	2	2	1	2	5/3	at Cal	ND	1.2	1	1	1	1	1
3/27	Stanford	W	2.2	3	0	0	1	0									
3/28	Stanford	ND	0.0	0	1	1	2	0	#15 I	Darin Gillies							
4/2 4/3	at Utah at Utah	ND ND	0.2 1.0	0 1	0 1	0	0	0	Date	Opponent	Result	IP	Н	R	ER	BB	SO
4/7	at UNLV	ND	0.0	2	1	1	0	0	2/14	#5 Oklahoma St	ND	0.0	1	0	0	1	0
4/13	Arizona	ND	0.0	1	0	0	1	0	*2/15	#5 Oklahoma St	L	2.1	3	5	5	1	5
4/28	at Arizona	ND	1.0	2	2	2	2	0	*2/22	#1 TCU	ND	5.1	4	2	0	2	5
									*2/26	CSU Bakersfield	ND H	5.0 3.0	6 2	3	3	0	7 4
#35 T	ucker Baca								3/6 3/8	Long Beach St Long Beach St	Н	3.0	0	0	0	0	4
Date	Opponent	Result	IP	Н	R	ER	BB	SO	3/11	UNLV	H	1.0	0	0	0	1	2
2/18	Oklahoma	W	0.2	0	0	0	0	0	3/13	#24 Oregon St	L	0.1	0	1	0	1	0
2/20	#1 TCU	ND	1.0	0	0	0	0	0	3/18	New Mexico	W	1.1	1	0	0	1	1
2/22	#1 TCU	ND	0.1	1	0	0	1	1	3/20	at #15 Oregon	ND	0.2	0	0	0	0	0
3/14 3/31	#24 Oregon St New Mexico State	ND ND	0.0 0.2	2 3	0 2	0 2	0 2	0	3/22	at #15 Oregon	ND	0.2	2	1	1	1	0
4/26	Tennessee Tech	ND	1.0	0	0	0	0	1	3/27 3/31	Stanford New Mexico State	ND ND	1.0 1.0	3	2	1 0	1	2 1
4/28	at Arizona	ND	1.0	1	0	0	0	0	4/2	at Utah	ND	2.2	0	0	0	0	1
1,20	ut I II I I I I I I I I I I I I I I I I	112	1.0	-	Ü	Ü	Ü	Ü	4/4	at Utah	ND	1.2	1	1	1	0	2
#36 F	Iever Bueno								4/7	at UNLV	ND	0.2	0	0	0	0	0
Date	Opponent	Result	IP	Н	R	ER	BB	so	4/22	at Arizona	Н	3.0	0	0	0	1	5
2/13	#5 Oklahoma St	ND	2.1	3	0	0	0	1	4/25	Tennessee Tech	ND	1.0	1	0	0	0	1
2/15	#5 Oklahoma St	ND	0.1	0	0	0	2	1	5/1	at Cal	W	1.0	1	0	0	1	2
2/20	#1 TCU	ND	2.0	2	1	1	0	3	5/2 5/3	at Cal at Cal	L L	0.2	1 4	1 3	1 3	1	0 1
2/22	#1 TCU	ND	1.1	1	0	0	0	2	3/3	at Cai	L	0.2	4	3	3	U	1
2/27 3/7	CSU Bakersfield	ND ND	0.2	1 2	1 1	0 1	1 1	0	#24 F	David Graybill							
3/14	Long Beach St #24 Oregon St	ND ND	1.0	1	0	0	0	1	· · · · · · · · · · · · · · · · · · ·	•	Dogula	IP	H	R	ER	BB	so
3/22	at #15 Oregon	ND	3.0	3	1	1	0	3	Date 3/22	Opponent at #15 Oregon	Result ND	0.1	п 1	1	0 0	0 0	0
3/29	Stanford	ND	0.0	1	3	3	2	0	*3/31	New Mexico State	ND	3.0	0	0	0	1	4
4/7	at UNLV	ND	2.1	6	3	3	2	3	4/3	at Utah	ND	1.0	1	1	1	1	1
4/26	Tennessee Tech	ND	0.0	2	2	2	2	0	4/7	at UNLV	ND	0.2	1	0	0	0	1
4/28	at Arizona	ND	1.0	3	1	1	0	1	4/13	Arizona	ND	0.2	0	0	0	1	1
#32 R	yan Burr								*4/22	at Arizona	ND	1.0	1	3	3	4	0
Date	Opponent	Result	IP	Н	R	ER	BB	so	<u>#47 R</u>	Ryan Hingst							
2/13	#5 Oklahoma St	W	2.0	1	0	0	2	5	Date	Opponent	Result	IP	H	R	ER	BB	SO
2/14	#5 Oklahoma St	S	1.1	0	0	0	1	2	2/15	#5 Oklahoma St	ND	1.2	3	1	1	1	0
2/18	Oklahoma	S	1.0	1	0	0	0	1	2/27	CSU Bakersfield	L	1.1	2	2	1	0	1
2/20 2/22	#1 TCU #1 TCU	S ND	1.1 0.1	2 1	1	0	0 0	3 1	*3/11	UNLV Nove Movies	W ND	5.0	5 3	3	3	2	2
2/26	CSU Bakersfield	W	2.0	1	0	0	0	4	*3/18 3/31	New Mexico New Mexico State	W	3.0 2.1	1	0	0	0	3 5
2/28	Gonzaga	S	1.0	1	0	0	0	3	4/4	at Utah	ND	1.2	0	0	0	2	2
3/6	Long Beach St	S	1.0	0	0	0	1	2	4/22	at Arizona	W	3.0	3	0	0	2	1
3/11	UNLV	S	1.0	0	0	0	1	1	*4/28	at Arizona	L	0.1	5	5	5	1	0
3/13	#24 Oregon St	ND	0.2	1	0	0	0	1									
3/14	#24 Oregon St	W	1.0	1	0	0	1	2									
3/15 3/18	#24 Oregon St New Mexico	S S	1.0 1.0	0 1	0	0	1 0	2 1									
3/20	at #15 Oregon	W	2.0	1	0	0	2	5									
3/28	Stanford	S	1.2	0	0	0	0	2									
3/29	Stanford	S	1.1	3	1	1	0	3									
4/2	at Utah	ND	2.0	3	1	1	2	5									
4/4	at Utah	W	2.0	1	0	0	1	2									
4/11	Arizona	W	1.0	1	0	0	0	1									
4/13	Arizona	L ND	1.1	5 2	6 0	6 0	2	2 1									
4/17 4/18	at Washington at Washington	S S	0.1 1.0	1	0	0	0	3									
4/19	at Washington	W	2.0	2	1	1	1	5									
4/22	at Arizona	S	1.0	2	1	1	0	1									
4/25	Tennessee Tech	Ĺ	0.2	2	4	1	2	0									
5/1	at Cal	S	1.0	0	0	0	2	1									
5/2	at Cal	ND	0.1	1	0	0	0	0									
	ler Erives							_									
Date	Opponent	Result	IP	H	R	ER	BB	so									
2/13	#5 Oklahoma St	ND	1.0	0	1	1	1	1									
2/15 2/18	#5 Oklahoma St Oklahoma	ND ND	0.2 0.1	1 1	1 1	1 1	1 0	1									
2/18	CSU Bakersfield	ND ND	0.1	0	3	1	1	0									
2/27	Purdue	W	3.1	3	0	0	2	4									

Five -Time NCAA Champions (1965, 1967, 1969, 1977, 1981) 22 College World Series Appearances 21 Conference Championships 120 All-Americans 14 National Players of the Year 8 College Baseball Hall of Fame Members
400 Major League Baseball Draft Picks 102 Major Leaguers 49 Major League Baseball First-Round Draft Picks

 $\label{lem:conversation all season \#PHXMuni} \textbf{Twitter: @ASU_Baseball | Facebook: Sun Devil Baseball | Instagram: ASU_Baseball | www.thesundevils.com}$



2015 Sun Devil Baseball • May 8-10 • UCLA

V					-	PIT	CH	ERS'	APPE	AR
#49 R	yan Kellogg								4/11	Arizo
Date	Opponent	Result	IP	Н	R	ER	BB	so	4/25	Tenne
*2/14	#5 Oklahoma St	W	5.0	7	3	3	2	4	4/26	Tenne
*2/21	#1 TCU	W	7.2	7	5	5	0	7		
⁺ 2/28	Gonzaga	W	8.0	10	2	2	0	4	<u>#29 (</u>	<u>Grant S</u>
*3/7	Long Beach St	ND	7.0	5	2	2	2	8	Date	Oppo
*3/14	#24 Oregon St	ND	7.0	9 3	3	3	0 2	4 7	2/27	Purdu
⁴ 3/21 ⁴ 3/28	at #15 Oregon Stanford	W W	9.0 6.0	3 7	1 2	1 2	2	2	4/26	Tenne
4/3	at Utah	L	6.0	11	4	$\frac{2}{4}$	2	6	4/28	at Ari
4/12	Arizona	W	5.2	10	5	4	1	6		
*4/18	at Washington	W	8.0	8	3	2	2	6		
*4/25	Tennessee Tech	ND	6.2	7	3	3	2	2		
÷5/2	at Cal	ND	7.2	8	4	4	1	4		
#26 B	rett Lilek							_		
Date	Opponent	Result	IP	H	R	ER	BB	SO		
⁺ 2/13	#5 Oklahoma St	ND	4.2	3	2	2	4	6		
2/20	#1 TCU	L	6.0	6	2	1	2	7		
⁺ 2/27	Purdue	ND	2.2	5	5	5	3	1		
+3/8 +2/15	Long Beach St	W	5.0	4	2	2	2	5		
*3/15 *3/22	#24 Oregon St at #15 Oregon	ND L	4.0 1.1	5 2	2	2 2	2 2	2 1		
3/22	Stanford	W	7.0	3	1	1	3	3		
4/4	at Utah	ND	4.2	2	4	2	4	6		
4/13	Arizona	ND	7.0	3	1	1	3	5		
4/19	at Washington	ND	4.1	6	3	3	2	1		
4/26	Tennessee Tech	W	5.0	4	0	0	1	5		
5/3	at Cal	ND	5.0	8	4	4	0	2		
446 E	l: T :====									
746 E. Date	li Lingos Opponent	Result	IP	H	R	ER	BB	_so		
/15	#5 Oklahoma St	ND	2.0	3	2	2	0	3		
/27	Purdue	ND	1.0	0	0	0	0	1		
/7	Long Beach St	ND	1.0	0	0	0	0	1		
3/11	UNLV	H	2.0	2	1	1	0	4		
3/18	New Mexico	ND	0.2	0	2	0	1	0		
3/22	at #15 Oregon	ND	2.0	0 2	0	0	0	2		
3/29 1/2	Stanford at Utah	ND W	.0 2.0	0	1	1 0	1 1	0 1		
1/7	at UNLV	L L	4.0	3	3	2	1	3		
1/22	at Arizona	ND	1.0	1	1	1	1	1		
4/28	at Arizona	ND	2.1	2	4	4	2	1		
"O C	d ar									
<u>#8 Se1</u> Date	th Martinez Opponent	Result	IP	H	R	ER	BB	so		
2/15	Opponent #5 Oklahoma St	ND ND	2.0	H	K	EK 0	2	30 1		
² /13	Oklahoma	ND	6.0	3	3	0	2	5		
2/16	CSU Bakersfield	ND	7.0	4	1	1	0	9		
3/6	Long Beach St	W	5.0	4	4	4	2	7		
3/13	#24 Oregon St	ND	8.0	4	0	0	3	3		
3/20	at #15 Oregon	ND	2.1	6	4	3	2	3		
3/27	Stanford	ND	4.1	5	4	1	2	4		
4/2	at Utah	ND	4.2	5	2	2	2	2		
4/11	Arizona	ND	5.0	4	3	3	3	2		
4/17	at Washington	ND	6.2	6	6	6	1	3		
4/24	Tennessee Tech	W	5.0	5	3	1	1	6		
*5/1	at Cal	ND	4.2	10	2	2	0	2		
#38 E	ric Melbostad									
Date	Opponent	Result	IP	Н	R	ER	BB	so		
3/18	New Mexico	ND	3.0	1	1	1	1	2		
3/20	at #15 Oregon	S	1.0	0	0	0	0	0		
3/22	at #15 Oregon	ND	0.2	0	0	0	0	0		
3/28	Stanford	ND	1.1	2	0	0	0	1		
4/12	Arizona	S	3.1	4	2	2	1	2		
4/17	at Washington	L	1.0	2	3	3	1	0		
4/19	at Washington	ND	0.2	1	0	0	0	0		
1/24	Tennessee Tech	S	0.1	0	0	0	1	0		
1/25	Tennessee Tech	ND ND	0.1	0	0	0	0	1		
4/20		ND	1.1	5 1	1	1 0	0	0		
	at Arizona at Cal	ND	0.2	1	U	U	U	0		
5/3	at Cal	ND	0.2	1	U	Ü	Ü	Ü		
5/3 ‡ 16 A	at Cal .ndrew Shaps	ND Result	0.2 IP	H	R	ER	BB	so		
5/3 <u>#16 A</u> Date	at Cal									
4/28 5/3 #16 A Date 2/27 3/31	at Cal ndrew Shaps Opponent	Result	IP	Н	R	ER	BB	so		

PPE	ARANCI	ES	,	· - S	TAR	Γ		
4/11	Arizona	ND	0.1	0	0	0	0	1
4/25	Tennessee Tech	ND	0.1	0	0	0	0	0
4/26	Tennessee Tech	ND	1.0	0	2	2	3	1
#29 G	Frant Schneider							
Date	Opponent	Result	IP	Н	R	ER	BB	SO
2/27	Purdue	ND	1.0	0	0	0	1	2
4/26	Tennessee Tech	ND	1.0	0	0	0	1	0
4/28	at Arizona	ND	1.0	2	4	4	2	1

Twitter: @ASU_Baseball | Facebook: Sun Devil Baseball | Instagram: ASU_Baseball | www.thesundevils.com

2015 Sun Devil Baseball • May 8-10 • UCLA



PLAYER NOTES

#23 Jordan Aboites

2015: hit his first career home run and laid down two sacrifice bunts that led to eventual runs in his first career start at third base at No. 13 Cal (5/3)...pitched 2.2 scoreless innings vs Stanford (3/27) to earn his second win of the year...tossed a career-long four innings and earned his first win of the season as he allowed two runs on five hits and two strikeouts, and turned an inning-ending double play with the bases loaded, in a series-clinching win Oregon State (3/15)...recorded a hit in all four games (3/6-3/11), including pair vs Long Beach (3/6) and UNLV (3/11)...took his first loss of the season vs TCU (2/22) but tied a career-high with three strikeouts after he allowed one run on two hits...registered two hits and two RBI at the plate and tied a career-high with 2 2/3 scoreless innings in relief vs OK St (2/14)...hit a RBI double in 8th inning to tie game vs OK St (2/13).

Year	avg	gp-gs	ab	r	h	2b	3b	hr	rbi	tb	slg%	bb	hbp	so	gdp	ob%	sf	sh	sb-att	t	ро	а	е	fld%
2013	.154	12-1	13	0	2	0	0	0	0	2	.154	0	0	3	0	.154	0	0	0-0		6	10	0	1.000
2014	.240	8-7	25	5	6	1	1	0	3	9	.360	1	1	3	1	.296	0	0	2-2		9	30	2	.951
2015	.231	27-17	65	4	15	1	2	1	8	23	.354	0	0	4	5	.227	1	5	0-1		31	50	3	.964
TOTAL	.223	47-25	103	9	23	2	3	1	11	34	.330	1	1	10	6	.236	1	5	2-3		46	90	5	.965
Year	era	w-l	арр	gs	cg	sho	sv	ip	o ł	h	r er	ы	o so	2b	3b	hr		bf	bavg	wp	hbp	bk	sfa	sha
2013	9.00	0-0	1	0	0	0/0	0	1.0) (J	1 1	3	3 1	0	0	0		6	.000	0	0	0	- 1	0
2014	3.30	5-3	30	0	0	0/1	1	43.2	2 38	8 2	3 16	14	45	5	2	1	- 19	91	.238	7	9	0	2	6
2015	5.21	2-2	15	0	0	0/0	0	19.0) 28	3 1	2 11	11	1 13	4	0	2		92	.368	2	2	0	2	1
TOTAL	3.96	7-5	46	0	0	0/1	1	63.2	2 66	6 3	6 28	28	3 59	0	1 2	3	2	89	.277	9	11	0	5	7

Season Highs Hits: 2, three times Runs: 1, four times RBI: 2, vs OK St (2/14) TB: 4, twice IP: 4, vs Oregon St (3/15)

K: 3, vs TCU (2/22)

Career Highs Hits: 2, five times Runs: 2 twice, last vs Gonzaga (2/28/14) RBI: 2, twice IP: 4, vs Oregon St (3/15)

#20 Trever Allen

2015: Picked up two hits in all three games at No. 13 Cal (5/1-3), including a ninth-inning, two-run homer and a double, and scored five runs...his ninth-inning two-run homer (5/3) capped a 2-for-4 day and broke a 3-3 tie...recorded three hits at Arizona (4/22) to register his 200th career hit...hit a three-run homer, his first of the season, in a win over NMSU (3/31)...put together an 18-game hitting streak from Feb. 22 - March 28...went 2-for-4 with a RBI vs Stanford (3/27)...extended his hitting streak to 16 games in three games at Oregon, going 4-for-12 in the series including a double and a RBI (3/20-22)...went 9-for-15, including a double and a triple, with four runs scored and two RBI to lead the Sun Devils to a 3-1 record (3/11-15) including a multiple hits in each game and a run scored in three of them...was the only player in the game on either team to record multiple hits in the Devils' 1-0 loss to Oregon State (3/13)...scored the tying run in the eighth in the Devils win over Oregon State (3/14) and scored the go-ahead run in the 7th inning in the series-clinching win over Oregon State (3/15) after he led off the bottom of the inning with a single, currently on a nine game hitting streak (2/22-3/11)...his two-out, two-run single in the fifth inning sparked the Devils to a comeback win vs UNLV (3/11) as he finished with a season-high three hits and two RBI...went 2-for-3 with two runs scored and a RBI double, his first of the season, vs Oklahoma (2/18)...recorded his first outfield assist of the season, and 19th of his career, to save a run in 6th inning vs OK St (2/13)... has two outfield assists this season to push his career total to 20.

Year	avg gp-gs	ab	r	h	2b	3b	hr	rbi	tb	slg%	bb	hbp	so	gdp	ob%	sf	sh	sb-att	ро	а	е	fld%	Season Highs
2012	.279 43-37	147	21	41	6	0	3	25	56	.381	3	7	27	2	.321	2	2	3-6	64	5	0	1.000	Hits: 3, twice
2013	.297 58-58	219	41	65	6	6	9	49	110	.502	19	8	37	8	.369	3	3	7-7	112	10	7	.946	Runs: 2, many
2014	.284 47-41																	2-5					RBI: 3, vs NMSU (3/31)
2015	.346 43-41	156	34	54	15	2	2	20	79	.506	10	2	26	2	.388	2	1	3-6	89	3	1	.989	TB: 5, twice
TOTAL	.301 191-177	691	129	208	35	11	19	111	322	.466	44	26	116	16	.361	9	7	15-24	356	21	10	.974	1 b: 5, twice

Career Highs

K: 3, twice

Hits: 4, last vs USC (4/5/14) RBI: 4, last vs Gonzaga (2/28/14) Runs:, 3 twice, last vs Gonzaga (3/3/13)

#35 Tucker Baca

2015: tossed consecutive scoreless in consecutive appearances, including vs. Tennessee Tech (4/26) and at Arizona (4/28)...made his ASU debut throwing 2/3 inning against Oklahoma (2/18)...retired the side in order against TCU in the 9th with just six pitches (2/20)...recorded his first collegiate strikeout against TCU (2/22)...allowed two runs on three walks in the ninth inning vs Arizona Diamonbacks (3/3).

Year	era	w-l	арр	gs	cg	sho	sv	ip	h	r	er	bb	so	2b	3b	hr	bf	bavg	wp	hbp	bk	sfa	sha	Season Highs
2015	3.86	1-0	7	0	0	0/0	0	4.2	7	2	2	3	2	0	1	0	24	350	0	1	0	0	0	IP: 1, thee times
TOTAL	2.00	1.0	7	0		0/0	0	4.0	7	2	2	2	2	_	4	0	24	250		4	0	0	0	K· 1 vs TCU (2/22)

#9 Chris Beall

2015: made his first career start in center field and tied his career high with two RBI on two hits at Washington (4/19)..delivered a two-out, two-run walk-off single in a pinch-hit appearance in the ninth inning vs Stanford (3/27) to break an 0-for-11 streak at the plate...recorded a double vs the Diamondbacks in Collegiate Baseball Series (3/3)...collected his first two RBI of the season with a single vs CSUB (2/26)...registered a hit in three of the first four games of the season.

Year	avg gp-gs	ab	r	h	2b	3b	hr	rbi	tb	slg%	bb	hbp	so	gdp	ob%	sf	sh s	sb-att	ро	а	е	fld%	Season Highs	Career Highs
2013	.000 7-0	4	0	0	0	0	0	0	0	.000	0	0	1	0	.000	0	0	0-0	1	0	0	1.000	Hits: 2, at UW (4/19)	Hits: 4, at Arizona (4/26/14)
2014	.305 37-30	118	15	36	4	0	1	11	43	.364	6	1	21	2	.344	0	3	1-3	39	1	0	1.000	Runs: 1, three times	RBI: 2, five times
2015	.173 29-8	52	3	9	2	0	0	7	11	.212	2	1	15	0	.218	0	0	0-0	66	9	1	.987	RBI: 2, three times	Runs: 2, last at Arizona (4/26/14)
TOTAL	.259 73-38	174	18	45	6	0	1	18	54	.310	8	2	37	2	.299	0	3	1-3	106	10	1	.991	TB: 3, at UW (4/19)	

#5 Joey Bielek

2015: tied his season high in hits with three and scored a run vs. Tennessee Tech (4/25)...executed a perfect sacrifice bunt that was misplayed at third base and led to a run at Arizona (4/22)...notched three hits and scored a run against Arizona (4/11)...had his second straight multi-hit game as he picked up three hits, including the go-ahead RBI single in the 10th inning vs. Utah (4/4) to help lead ASU to their fourth straight PAC-12 series win..drove in the game-winning run with a two-out single in the eighth inning vs New Mexico (3/18)...tied his career high in hits with three, including a double and a game-tying RBI single in 8th against Oregon State (3/14)...drove in his first run of the season with a single vs Oklahoma (2/18)...set a career high at ASU with a 3-for-4 performance vs OK St (2/15)...scored the first run in the new Phoenix Muni era vs Ok St (2/13).

Year	avg gp-gs	ab	r	h	2b	3b	hr	rbi	tb	slg%	bb	hbp	so	gdp	ob%	sf sh	sb-att	t po	а	e	e fld%	Season Highs	Career Highs
2014	.213 16-14																				5 .926	Hits: 3, many	Hits: 4 (3 times at Cincinnati), 3 (once at ASU)
2015	.331 39-33																					Runs: 2, vs New Mex St (3/31)	RBI: 4 (3/10/12 at Cincinnati), 1 (twice at ASU)
TOTAL	.298 55-47	168	26	50	8	1	0	14	60	.357	18	2	29	4	.366	3 2	6-7	315	33	7	7 .980	RBI: 2, twice	Runs: 3 (3/10/12 at Cincinnati), 2 (2/16/14 at
																						TB: 4, twice	ASU)
																						121 1, 111100	1100)

2015: tossed a career-long three innings and tied his career high with three strikeouts at Oregon (3/22)...took over with the bases loaded and no outs in the eighth inning as ASU trailed, 3-1, against Oregon State (3/14) and escaped the jam as ASU went on to win, 4-3...made his season debut in the home opener win against Oklahoma State throwing a scoreless 2.1 innings (2/13)...struck out a career-high three in two innings against TCU (2/22), and tallied five strikeouts in 3.1 innings vs the top-ranked team (2/20-22)

Year	era	w-i	app	gs	cg	sho	SV	ip	h	r	er	bb	SO	2b	3b	hr	bf	bavg	wp	hbp	bk	sfa	sha	Season Highs	Career Highs
2014	2.25	0-1	19	0	0	0/0	0	16.0	12	5	4	14	14	2	0	0	74	.203	2	1	1	0	0	IP: 3.0, at Oregon (3/22)	IP: 3.0, at Oregon (3/22)
2015	7.71	0-0	12	1	0	0/0	0	14.0	25	13	12	10	15	3	1	1	77	.385	3	0	1	1	1	K: 3, three times	K: 3, twice
TOTAL	4.80	0-1	31	1	0	0/0	0	30.0	37	18	16	24	29	5	1	1	151	.298	5	1	2	1	1	K: 5, tillee tillies	K: 5, twice

Five -Time NCAA Champions (1965, 1967, 1969, 1977, 1981) W 22 College World Series Appearances W

21 Conference Championships



 $\textbf{Twitter: @ASU_Baseball} \ | \ \textbf{Facebook:} \ Sun \ Devil \ Baseball} \ | \ \textbf{Instagram:} \ ASU_Baseball} \ | \ www.the sundevils.com$

2015 Sun Devil Baseball • May 8-10 • UCLA

PLAYER NOTES

#32 Ryan Burr

2015: earned his 13th save of the year at Cal (5/1) as he allowed no hits struck out one in a ninth inning...tied his season high with his 12th save of the season at Arizona (4/22)...struck out three in the 9th at Washington (4/18) to earn his 11th save of the year and tied his career high with five strikeouts in a two-inning win at Washington (4/19)...doubled his win total from last season as he picked up his sixth of the year, allowing one hit and a strikeout in the series opener against Arizona (4/11)...threw two scoreless innings and earned his 5th win of the year as he allowed just one hit and struck out one vs. Utah (4/4)...picked up two saves vs Stanford (3/28-29), including a perfect five-out save and a four-out save with three strikeouts...threw two innings at Oregon (3/20), striking out five Ducks, including two with bases loaded in the eighth and ninth innings, respectively, to earn his fourth win of the year...earnedzhis seventh save of the year and struck out two in the ninth inning vs Oregon State (3/15)...struck out two to pick up his third win of the season and tie his win total from last year against Oregon State (3/14)...opened up the season recording an extra-innings win vs Oklahoma State with two scoreless innings, allowing just one hit and tying a career-high with five strikeouts (2/13)...registered his first save of the season against Oklahoma State (2/14)... notched his 26th career save against Oklahoma, breaking the ASU record for most saves in program history (2/18)...struck out three in 1.1 innings and recorded the save to help ASU knock off top-ranked TCU (2/21)...earned his second win of the season vs CSUB, striking out four in two scoreless innings (2/26)...struck out the side against Gonzaga in the ninth to pick up his fourth save of the year (2/28).

Year	era w-l		арр	gs	cg	sho	sv	ip	h	r	er	bb	so	2b	3b	hr	bf	bavg	wp	hbp	bk	sfa	sha	Season Highs	1 0 771 1
																									Career Highs
2014	3.27 3-3		30	3	0	0/1	12	44.0	22	18	16	38	56	3	0	1	201	.149	4	7	1	0	8	IP: 2, many	IP: 6.0 vs Gonzaga (2/28/14)
2015	3.06 7-2		27	0	0	0/0	13	32.1	34	15	11	19	59	4	1	2	156	.264	3	3	3	1	4	K: 5, four times	K: 5, many
TOTAL	2.82 14-7	7	88	3	0	0/1	37	121.1	77	45	38	80	175	12	1	3	538	.181	10	13	4	2	17	•	1

#27 Zach Cerbo

2015: delivered a pinch-hit RBI double in the 10th inning for the go-ahead run in the series-clinching win at Washington (4/19)..broke a 3-3 tie in the fifth inning vs UNLV with a two-out, two-run single to drive in the eventual game-winning run (3/11)...set career marks with threee RBI and two runs scored vs Purdue (2/27)...tallied four hits, including a double, three RBI and two runs scored in two starts at catcher in a doubleheader vs CSUB and Purdue (2/27)...made his first career start at catcher and drove in his first run of the season on a sacrifice fly vs OK St (2/15).

							,		/																Carcer ringins
Year	avg gp-gs	ab	r	h	2b	3b	hr	rbi	tb	slg%	bb	hbp	so	gdp	ob%	sf	sh s	sb-att	ро	а	е	fld%	Season Highs		Hits: 2, three times
2014	.500 3-0	2	0	1	0	1	0	1	3	1.500	0	0	0	0	.500	0	0	0-0	3	0	0	1.000	Hits: 2, three times		Runs: 2, twice
2015	.250 26-11	48	8	12	2	0	0	10	14	.292	7	2	7	1	.362	1	2	1-1	94	10	2	.981	Runs: 2, twice		RBI: 3, vs Purdue (2/27)
TOTAL	.260 29-11	50	8	13	2	1	0	11	17	.340	7	2	7	1	.367	1	2	1-1	97	10	2	.982	RBI: 3, vs Purdue (2/27)		
																							TB: 3, vs CSUB (2/27)		
_	_																							1	

#17 Dalton DiNatale

2015: made his first appearance vs. Arizona (4/11) after missing the past 19 games due to his injury against the Diamondbacks, and went 0-2 with a strikeout...started his first game at third base vs Arizona (4/13) since Feb. 28...suffered an injury to his thumb during pregame against Diamondbacks (3/3)...had driven in at least one run and secured at least one hit in four consecutive games before his injury...recorded solo home runs in consecutive games vs CSUB (2/26-27)...tallied a pair of hits, including HR, and pair of runs scored vs CSUB (2/27)...hit a RBI double vs OK St (2/14)...collected a pair of hits, including a RBI double, vs Ok St (2/13).

Year	avg gp-gs	ab	r	h	2b	3b	hr	rbi	tb s	ilg%	bb i	hbp	SO 9	qdp	ob%	sf s	h sb-	att	ро	a	е	fld%	Season Highs	Career Highs
2013	.302 44-36	126	26	38	7	0	2	25	51 .4	405	18	6	30	2	.397	6	1 3-	5	349	33	6	.985	Hits: 2, four times	Hits: 4, twice, last vs Cal (4/11/14)
2014	.294 55-51	197	29	58	12	1	3	36	B1 .4	411	22	1	22	4	.367	1	1 7-1	11	54	79	9	.937	Runs: 2, vs CSUB (2/27)	RBI: 3, last at Oregon State (3/23/14)
2015	.259 19-13																		13	14	3	.900	RBI: 2, vs Purdue (2/27)	Runs: 3, at Washington (5/25/13)
TOTAL	.292 118-100	377	61	110	22	1	7	68 1	55 .4	411	43	7	54	7	.369	7	2 11-	18	416	126	18	.968	,	Kuiis: 5, at washington (5/25/15)
																							TB: 5, vs CSUB (2/27)	

#7 Eder Erives

2015: allowed just two hits and a walk in 4.2 scoreless relief innings across two appearances vs Tennessee Tech (4/24-26), including a career long 3.2 innings with four strikeouts (4/24). He took over with two runners on base and no outs (4/26) and retired three straight, including two strikeouts...allowed one run on two hits in three relief innings and tied his career high in strikeouts with five at Washington (4/19)...threw 2.2 innings against Arizona (4/11), striking out two and allowing one run on three hits...pitched 2.2 innings, giving up no runs on two hits with two strikeouts at Oregon (3/20)...earned his first win of the season against Purdue in a career-long 3.1 scoreless innings with four strikeouts (2/27),

Year	era	w-l	арр	gs	cg	sho	sv	ip	h	r	er	bb	S0	2b	3b	hr	bf	bavg	wp	hbp	bk	sfa	sha	Season Highs	1	Career Highs
2014	2.82	2-1	20	0	0	0/0	1	22.1	24	10	7	4	28	5	1	1	96	.276	1	3	1	1	1	ID: 3.2 ve Tenn Tech		IP: 3.2 vs Tenn Tech (4/24)
2015	3.28	1-0	15	0	0	0/0	0	24.2	22	11	9	10	25	5	0	1	107	.244	0	3	0	2	2	(4/24)		K: 5, twice
TOTAL	3.06	3-1	35	0	0	0/0	1	47.0	46	21	16	14	53	10	1	2	203	.260	1	6	1	3	3	(4/24) K: 5, at UW (4/19)		K. 5, twice
																								K: 5, at UW (4/19)		
																									1	

#10 Coltin Gerhart

2015: collected a RBI groundout in a win over NMSU (3/31)...recorded a single and stole a base vs D-backs in Collegiate Baseball Series (3/3)...registered his first career RBI on a single against TCU (2/21)...made his first career start in left field, and registered first career hit in season opener vs Ok St (2/13).

Year	avg	gp-gs	ab	r	h	2b	3b	hr	rbi	tb	sig%	bb	hbp	so	gdp	ob%	sf	sh	sb-att	ро	а	е	fld%	Season Highs
2015	.120	16-6	25	2	3	1	0	0	2	4	.160	3	1	6	0	.241	0	0	1-1	8	0	0	1.000	Hits: 1, three times
TOTAL	.120	16-6	25	2	3	1	0	0	2	4	.160	3	1	6	0	.241	0	0	1-1	8	0	0	1.000	Runs: 1, vs OK St (2/15)
																								RBI: 1, twice
																								TB: 2, vs Tenn Tech
																								(4/26)

#15 Darin Gillies

2015: was the pitcher of record in all three games at No. 13 Cal as he earned the win with 1.1 scoreless innings (5/1), and took the loss in back-to-back games (5/2-3) after he allowed one run and three runs, respectively...retired nine of the 10 batters he faced, including six straight to end his three-inning relief outing at Arizona (4/22)...pitched 2.2 perfect innings of relief and had one strikeout vs Utah (4/2)...earned his first win of the season in 1.1 relief innings vs New Mexico (3/18)...struck out five in 2.2 innings in his first start of the season vs Oklahoma State (2/15)...threw 5.1 innings against No. 1 TCU and did not allow an earned runs and struck out five in his second start (2/22)...struck out a career-high seven in a five-inning no-decision vs CSUB (2/27), his last start of the season...in his first relief appearance of the season, threw three shutout innings with four strikeouts vs Long Beach (3/6)...did not allow a hit and struck out four in three innings against LBSU (3/8) to record his second consecutive hold.

Year	era	w-l	app	gs	cg	sho	sv	ip	h	r	er	bb	so	2b	3b	hr	bf	bavg	wp	hbp	bk	sfa	sha	Season riighs	Career riigiis
			13																			1	6	IP: 5.1, vs TCU (2/22)	IP: 8.0 at Stanford (4/19/14)
2013	4.67	2-2	28	1	0	0/0	1	34.2	28	20	18	17	28	6	0	0	154	.230	4	9	0	2	4	K: 7, vs CSUB (2/27)	K: 7, vs CSUB (2/27)
2014	4.90	3-4	15	14	1	0/0	0	71.2	75	47	39	35	50	8	2	3	326	.278	9	8	0	3	10		
2015	3.72	2-4	21	3	0	0/0	0	36.1	30	19	15	12	43	5	4	2	151	.226	5	3	0	2	1		
TOTAL	4.65	8-14	77	28	- 1	0/1	1	182 0	179	110	94	70	150	26	Ω	6	21/	265	23	31	2	8	21		

Five -Time NCAA Champions (1965, 1967, 1969, 1977, 1981) 22 College World Series Appearances 21 Conference Championships
120 All-Americans 14 National Players of the Year 8 College Baseball Hall of Fame Members
400 Major League Baseball Draft Picks 102 Major Leaguers 49 Major League Baseball First-Round Draft Picks

Twitter: @ASU_Baseball | Facebook: Sun Devil Baseball | Instagram: ASU_Baseball | www.thesundevils.com

2015 Sun Devil Baseball • May 8-10 • UCLA



#24 David Graybill

PLAYER NOTES

2015: made his first career start and struck out four in three scoreless innings vs NMSU (3/31)...made his first career appearance at Oregon (3/22)...pitched one inning in the Collegiate Baseball Classi vs the Arizona Diamondbacks (3/3)

Year	era	w-l	app	gs	cg	sho	sv	ip	h	r	er	bb	SO	2b	3b	hr	bf	bavg	wp	hbp	bk	sfa	sha
2015	5.40	0-0	6	2	0	0/0	0	6.2	4	5	4	7	7	1	0	0	34	.182	0	3	0	1	1
TOTAL	5.40	0-0	6	2	0	0/0	0	6.2	4	5	4	7	7	1	0	0	34	.182	0	3	0	1	1

Season Highs IP: 3.0, vs NMSU (3/31) K: 4, vs NMSU (3/31)

#28 David Greer

2015: tied his career high with three hits in two games at Arizona (4/22, 4/28)...notched two doubles and scored a pair of runs at Washington (4/17)...completed a 13-game hitting streak (March 22-April 17)...raised his hitting streak to 12 games and tied a career-high with three RBI (4/12) in the series vs. Arizona (4/11-4/13)...tied his career-high with three hits in a win over NMSU (3/31)... tallied a career-high three hits, including a RBI single, vs Stanford (3/27)...collected two RBI and scored the go-ahead run in the 10th inning at Oregon (3/20)...took over third-base duties in place of injured DiNatale on March 6 and had three straight games tying his career high with two hits...knocked in a career-best three RBI vs Long Beach (3/8)...hit his first career home run, a solo shot in the 3rd inning, vs TCU (2/22)...knocked in his first RBI of the season on a single vs OK St (2/15).

Year	avg	gp-gs	ab	r	h	2b	3b	hr	rbi	tb	slg%	bb	hbp	so	gdp	ob%	sf	sh	sb-att	ро	a	е	fld%
2014	.222	16-10	36	8	8	1	1	0	6	11	.306	5	2	10	1	.349	0	5	0-0	18	22	2	.952
2015	.351	38-36	131	18	46	9	2	2	26	65	.496	10	3	26	3	.404	2	2	4-8	25	48	6	.924
TOTAL	.323	54-46	167	26	54	10	3	2	32	76	.455	15	5	36	4	.392	2	7	4-8	43	70	8	.934

Season Highs Hits: 3, four times Runs: 2, twice RBI: 3, twice TB: 5, at Utah (4/4)

Hits: 3, twice Runs: 2, twice RBI: 3, twice

#47 Ryan Hingst

2015: tossed three scoreless relief innings at Arizona (4/22) and scattered just three hits to pick up his third win of the season...did not allow a hit in 1.2 hitless innings and struck out two against Utah (4/4) in his first career Pac-12 action...picked up the win in relief after striking out five in 2.1 innings vs NMSU (3/31)...threw 10 pitches, including nine for strikes, in a perfect opening frame and allowed three runs on five hits in a five-inning win in his first career start vs UNLV (3/11)...held the D-backs to one hit across a pair of scoreless innings in his first career collegiate start, and faced MLBers AJ Pollock, Agron Hill, Paul Goldschmidt, Jake Lamb, Mark Trumbo, Yasmany Tomas and Tuffy Gosewisch..recorded made his ASU debut against Oklahoma State, allowing one run in 1.2 innings of work (2/15)...registered his first career strikeout against CSUB (2/27).

Year	era	w-l	app	gs	cg	sho	sv	ip	h	r	er	bb	so	2b	3b	hr	bf	bavg	wp	hbp	bk	sfa	sha
2015	4.91	3-2	8	3	0	0/0	0	18.1	22	11	10	8	14	2	0	1	82	.306	2	0	0	1	1
TOTAL	4.91	3-2	8	3	0	0/0	0	18.1	22	11	10	8	14	2	0	1	82	.306	2	0	0	1	1

Season Highs IP: 5.0, vs UNLV (3/11) K: 5, vs NMSU (3/31)

#49 Ryan Kellogg

2015: recorded his second straight no-decision at No. 13 Cal (5/2) after he allowed four runs on eight hits and struck out four in 7.2 innings...went 6.2 innings in a no decision vs. Tennessee Tech (4/25) as he allowed three runs on two hits with two strikeouts...threw eight innings, and allowed three runs and struck out six at Washington (4/18) to earn his seventh win of the season...picked up his fifth win of the year as allowed just one run on seven hits in six innings vs Stanford (3/28)...threw his third career complete game and picked up his fourth win of the season as he allowed just three hits, one run and seven strikeouts at Oregon (3/21)...notched his third straight quality start as he tossed seven innings in a no-decision against Oregon State (3/14). He allowed three runs in the first two innings before throwing five straight scoreless innings against the Beavers...earned a win in his season debut, allowing three runs in five innings vs Oklahoma State (2/14)...picked up his ninth career win over a top-15 team throwing 7.2 innings and allowing five runs and striking out seven against No. 1 TCU (2/21)...notched his third straight win, throwing a season-high eight innings and allowing just two runs against Gonzaga (2/28)...struck out a season-high eight and allowed two runs on five hits in seven innings against LBSU (3/7).

rear	era	W-I	app	gs	cg	sno	sv	ıp	n	r	er	aa	so	ZD	3D	nr	DT	pavg	wp	npp	DK	sta	sna	
2013	3.15	11-1	16	15	1	1/1	0	103.0	96	39	36	17	54	16	4	3	423	.246	3	6	2	2	8	
2014	3.76	8-3	16	16	1	1/0	0	103.0	121	48	43	22	66	22	2	5	447	.297	3	4	2	3	10	
2015	3.76	7-1	12	12	1	0/0	0	83.2	93	37	35	16	60	12	2	9	351	.286	12	1	1	1	8	
TOTAL	3.54	26-5	44	43	3	2/1	0	289.2	310	124	114	55	180	50	8	17	1221	.276	18	11	5	6	26	

Season Highs IP: 9.0, at Oregon (3/21) K: 8, vs LBSU (3/7)

Career Highs IP: 9.0, four times K: 12, vs Oregon (5/10/14)

#26 Brett Lilek

2015: threw five scoreless innings to notch his third win of the season as he scattered four hits and had five strikeouts, and did not allow an extra-base hit vs. Tennessee Tech (4/26)...took a no-decision after throwing seven innings, and allowing just one run on three hits with five strikeouts against Arizona (4/13). He did not allow a hit nor a runner to reach second base in the final five innings of his outing...took a no hitter into the seventh inning before he allowing one run on three hits in a seven-inning win vs Stanford (3/29)...opened up the season against Oklahoma State and allowed two runs in 4.2 innings of work and struck out six (2/13) in a no-decision...gave up just one earned run and struck out a season-high seven in a season-long six innings against top ranked TCU (2/20)...moved to the role of Sunday starter after making three Friday night starts and earned his first win of the season vs LBSU as he allowed two runs on four hits in five innings of work (3/8).

Year		era	w-l	app	gs	cg	sho	SV	ip	h	r	er	bb	so	2b	3b	hr	bf	bavg	wp	hbp	bk	sfa	sha
2013		4.05	2-1	11	1	0	0/1	0	20.0	18	10	9	8	17	1	0	0	89	.250	4	5	2	0	4
2014		2.68	4-5	16	15	0	0/0	1	84.0	59	32	25	39	79	9	2	1	355	.203	7	12	0	1	12
2015		3.97	3-2	12	12	0	0/0	0	56.2	51	28	25	28	44	9	2	3	245	.251	5	8	1	1	5
TOT	AL	3.30	9-8	39	28	0	0/1	1	160.2	128	70	59	75	140	19	4	4	689	.226	16	25	3	2	21

Season Highs IP: 7.0, twice K: 7, vs TCU (2/20) Career Highs IP: 7.0, many times K: 9, vs Oegon (5/9/14)

#25 Ryan Lillard

2015: recorded first hit of game vs D-backs in Collegiate Baseball Series (3/3)...registered first career RBI with first career double vs CSUB (2/27)...made his first career start at first base vs Purdue (2/27)...scored his first career run, and the eventual game-winning run, in the eighth inning a win over TCU (2/21)...made his first career appearance as pinch hitter vs OK St (2/13).

Year	avg	gp-gs	ab	r	h	2b	3b	hr	rbi	tb	slg%	bb	hbp	so	gdp	ob%	sf	sh	sb-att	ро	a	е	fld%
2015	.231	20-5	26	8	6	1	0	0	3	7	.269	0	0	11	0	.231	0	0	0-0	14	0	2	.875
TOTAL	.231	20-5	26	8	6	1	0	0	3	7	.269	0	0	11	0	.231	0	0	0-0	14	0	2	.875

Season Highs Hits: 1, many RBI: 1, three times TB: 2, vs CSUB (2/27)

#46 Eli Lingos

2015: earned his first collegiate win as he threw a scoreless 11th and 12th inning vs. Utah (4/0) and allowed no hits with one strikeout..tossed a career-long four innings at UNLV (4/7)...pitched two perfect innings with two strikeouts at Oregon (3/22)...struck out a career-best four, including the side in the sixth, in two innings, tied for his career-long, against UNLV (3/11)...picked up his first career strikeout and went two innings in his ASU debut against Oklahoma State (2/15)...threw a perfect inning against Purdue and struck out one (2/27)...threw a scoreless 7th inning with one hit and one strikeout vs the Arizona Diamondbacks (3/3).

'ear	era	w-l	арр	gs	cg	sho	sv	ip	h	r	er	bb	so	2b	3b	hr	bf	bavg	wp	hbp	bk	sfa	sha	Season Highs
2015 5.	5.30	1-1	11	0	0	0/0	0	18.2	13	14	11	7	17	3	2	1	77	.197	1	2	1	1	1	IP: 4.0, at UNLV (4/7)
TOTAL 5	5.30	1-1	11	0	0	0/0	0	18.2	13	14	11	7	17	3	2	1	77	.197	1	2	1	1	1	K: 4, vs UNLV (3/11)
																								10 1, 10 0

Five -Time NCAA Champions (1965, 1967, 1969, 1977, 1981) W 22 College World Series Appearances W

21 Conference Championships

Twitter: @ASU Baseball | Facebook: Sun Devil Baseball | Instagram: ASU_Baseball | www.thesundevils.com



2015 Sun Devil Baseball • May 8-10 • UCLA

PLAYER NOTES

#8 Seth Martinez

2015: earned his second win of the season as he allowed three runs, including just one earned, and struck out six in five innings vs Tennessee Tech (4/24)...went a career-long eight innings in his first career Pac-12 start as he allowed no runs on four hits against Oregon State (3/13)...threw two shutout innings out of the bullpen against Oklahoma State (2/15) in his season debut...allowed three hits and no earned runs in six innings during his first start of the season against Oklahoma (2/18)...struck out a career-high nine and allowed just one run on four hits seven innings, tied for his career high, against CSUB (2/26)...moved into the Friday night starter role against Long Beach and struck out seven in five innings to pick up his first win of the season.

Year	era	w-l	app	gs	cg	sho	SV	ip	h	r	er	bb	S0	2b	3b	hr	bf	bavg	wp	hbp	bk	sfa	sha	
2014	4.32	5-0	12	7	0	0/1	0	50.0	50	28	24	16	34	13	1	3	212	.266	3	5	0	0	3	
2015	3.41	2-0	12	11	0	0/0	0	60.2	56	32	23	20	47	6	1	7	258	.243	6	2	0	0	6	
TOTAL	3.82	7-0	24	18	0	0/1	0	110.2	106	60	47	36	81	19	2	10	470	.254	9	7	0	0	9	

Season Highs IP: 8.0, vs Oregon St (3/14) K: 9, vs CSUB (2/26)

Career Highs IP: 8.0, vs Oregon St (3/14) K: 9, vs CSUB (2/26)

#38 Eric Melbostad

2015: recorded just one out to earn his third save vs. Tennessee Tech (4/24)...tossed a season-long 3.1 innings and tied a career high with two strikeouts as he picked up the 10-out save vs. Arizona (4/12)...earned his first career save at Oregon (3/20) in a scoreless ninth inning...made his first appearance of the season, a three-inning outing vs New Mexico (3/18).

Year	era	w-l	арр	gs	cg	sho	sv	ip	h	r	er	bb	so	2b	3b	hr	bf	bavg	wp	hbp	bk	sfa	sha
2013	17.18	0-1	7	2	0	0/0	0	7.1	19	15	14	4	0	3	0	0	48	.487	1	4	2	1	0
2014	4.29	1-1	19	0	0	0/0	0	35.2	44	23	17	10	18	3	1	2	166	.306	3	6	1	2	4
2015	4.61	0-1	11	0	0	0/0	3	13.2	16	7	7	4	6	2	0	0	61	.296	1	2	0	1	0
TOTAL	6.04	1-3	37	2	0	0/0	3	56.2	79	45	38	18	24	8	1	2	275	.333	5	12	3	4	4

Season Highs IP: 3.1, vs Arizona (4/12) K: 2, twice Career Highs
IP: 4.0, twice, last at UCLA (3/28/14)
K: 2, many

#21 Jake Peevyhouse

2015: recorded a hit in all three games at No. 13 Cal (5/1-3), including back-to-back games with two RBI. His two-run double in the series opener (5/1) help give the Devils the win...recorded a walk-off single in the bottom of the ninth and added a two-run home run against Arizona (4/11) en route to tying his career-best outing at the plate with a three-hit, three-RBI game... also tallied three hits and scored two runs vs. Arizona (4/12)...picked up two hits, including an RBI triple vs Stanford (3/28)...went 2-for-4 in the Devils' win over Oregon State (3/14)...knocked a triple in his first at-bat and scored a season-high two runs vs UNLV (3/11)...went 2-for-4 with a triple vs Long Beach (3/8)..drove in the eventual game-winning run on a sacrifice fly in the 8th inning vs TCU (2/21)...notched a pair of RBI vs OK St (2/15)...hit a sacrifice fly vs OK St (2/14) for his first RBI of the season.

Year	avg	gp-gs	ab	r	h	2b	3b	hr	rbi	tb	slg%	bb	hbp	so	gdp	ob%	sf	sh	sb-att	ро	а	е	fld%
2012	.095	14-4	21	1	2	1	0	0	4	3	.143	1	0	4	1	.130	1	0	0-0	7	1	0	1.000
2013	.251	55-55	187	37	47	12	5	2	26	75	.401	23	8	30	4	.358	0	2	3-3	79	6	3	.966
2014	.290	49-45	169	34	49	14	0	0	22	63	.373	24	8	28	3	.399	2	2	4-5	97	2	2	.980
2015	.303	43-38	132	21	40	5	3	1	19	54	.409	24	2	26	2	.410	3	0	2-7	61	5	1	.985
TOTAL	.271	161-142	509	93	138	32	8	3	71	195	.383	72	18	88	10	.377	6	4	9-15	244	14	6	.977

Season Highs Hits: 3, twice Runs: 2, many RBI: 3, vs Arizona (4/11) TB: 6, vs Arizona (4/11) Career Highs Hits: 3, many RBI: 4, at Texas Tech (3/19/13) Runs 3, vs Arizona (3/26/14)

#29 Grant Schneider

2015: threw a scoreless innings vs. Tennessee Tech (4/26)...made his ASU debut against Purdue and allowed no hits and struck out two in one inning (2/27)...threw a scoreless eighth inning and allowed one hit vs the Arizona Diamondbacks (3/3).

Year	era	w-l	арр	gs	cg	sho	sv	ip	h	r	er	bb	so	2b	3b	hr	bf	bavg	wp	hbp	bk	sfa	sha	Season Highs
2015	12.00	0-0	3	0	0	0/0	0	3.0	2	4	4	4	3	0	0	2	15	.200	0	1	0	0	0	IP: 1.0, twice
TOTAL	12.00	0-0	3	0	0	0/0	0	3.0	2	4	4	4	3	0	0	2	15	.200	0	1	0	0	0	K: 2, vs Purdue (2/27)

#6 Brian Serven

2015: Had a career high six RBI off three hits, including a three-run double as part of ASU's 11-run fifth inning vs. Tennessee Tech (4/26)...made three game-changing plays in three consecutive innings to help ASU to win at Arizona (4/22): he held on at the plate to tag the lead runner out at home and end the fifth inning, began a four-run rally with a leadoff single in the sixth and drove in the game-winning run with a double in the seventh...hit his team-leading fifth home run of the season at Washington (4/19)...reached base four times, including two singles, a RBI double and a walk vs. Arizona (4/12)..tallied two home runs and set a career high in four different categories with five hits, five RBI, four runs scored and 11 total bases vs Stanford (3/29)...delivered a walk-off single in the ninth inning to beat Oregon State (3/14) and cap a two-out, two-RBI game...made his first career start at DH and went 2-for-3 with two RBI, two runs and a solo home vs Long Beach (3/8)... went 3-for-4 with a pair of RBI, including his first RBI of the season, vs Oklahoma (2/18)...caught two runners stealing vs Ok St (2/13).

Year	avg	gp-gs	ab	r	h	2b	3b	hr	rbi	tb	slg%	bb	hbp	so	gdp	ob%	sf	sh	sb-att	ро	а	е	fld%
2014	.249	50-45	169	27	42	9	0	3	27	60	.355	20	10	40	4	.360	1	3	1-2	333	38	2	.995
2015	.327	43-40	150	23	49	8	0	5	28	72	.480	8	6	23	0	.384	0	4	3-3	263	46	4	.987
TOTAL	.285	93-85	319	50	91	17	0	8	55	132	.414	28	16	63	4	.371	1	7	4-5	596	84	6	.991

Season Highs Hits: 5, vs Stanford (3/29)

Runs: 4, vs Stanford (3/29) RBI: 6, vs Tenn Tech (4/26) TB: 11, vs Stanford (3/29)

Career Highs

Hits: 5, vs Štanford (3/29/15) RBI: 6, vs Tenn Tech (4/26/15) Runs: 4, vs Stanford (3/29/15)

#18 Johnny Sewald

2015: finished the series at No. 13 Cal (5/1-5/3) with six hits, including three on 5/2 to tie his season high. He reached base five times via two hits, two walks and a HBP in the series finale to extend his reached base streak to a team-high 26 games...recorded a double in the series finale vs Tennessee Tech (4/26) to extend his reached base streak to a team-high 23 consecutive games...hit a three-run home run at Washington (4/17), the first of his career, to notch a career-high three RBI...made a home-run saving catch at the center-field wall...finished the three-game road series with eight hits and two runs, including three hits and the game-tying RBI single with two outs in the ninth inning (4/4), and a three-hit, two-run performance (4/3)...stole a pair of bases vs NMSU (3/31)...went 2-for-4 with two runs scored vs Stanford (3/29)..tied a career-high with two RBI vs Long Beach (3/8)...went 2-for-3 with two runs scored vs LBSU (3/7)...scored two runs in three straight games (2/28-3/7)...secured three hits and a RBI vs Oklahoma (2/18)...went 3-for-4, including the first hit in the modern Phoenix Muni era, and scored the tying run vs Ok St (2/13).

Year	avg	gp-gs	ab	r	h	2b	3b	hr	rbi	tb	slg%	bb	hbp	so	gdp	ob%	sf	sh	sb-att	ро	а	е	fld%
2013	.239	27-9	46	3	11	3	0	0	4	14	.304	3	0	11	0	.286	0	6	1-2	21	0	0	1.000
2014	.305	54-52	203	44	62	7	1	0	19	71	.350	30	15	36	1	.428	2	5	16-18	138	0	1	.993
2015	.315	43-43	162	39	51	5	2	- 1	15	63	.389	27	10	23	2	.438	2	2	19-24	99	1	0	1.000
TOTAL	.302	124-104	411	86	124	15	3	1	38	148	.360	60	25	70	3	.418	4	13	36-44	258	1	1	.996

Season Highs Hits: 3, many Runs: 2, many RBI: 3, at UW (4/17) TB: 4, many Career Highs
Hits: 4, vs Oregon (5/10/14)
RBI: 3, at UW (4/17)
Runs: 3, twice, last vs Utah (5/18/14)

Five -Time NCAA Champions (1965, 1967, 1969, 1977, 1981) 22 College World Series Appearances 21 Conference Championships

120 All-Americans 14 National Players of the Year 8 College Baseball Hall of Fame Members

400 Major League Baseball Draft Picks 102 Major Leaguers 49 Major League Baseball First-Round Draft Picks

Twitter: @ASU_Baseball | Facebook: Sun Devil Baseball | Instagram: ASU_Baseball | www.thesundevils.com

2015 Sun Devil Baseball • May 8-10 • UCLA







#16 Andrew Shaps

2015: set career highs in innings pitched (1.1) and strikeouts (4) in a relief appearance vs NMSU (3/31)...flied out in his first career at-bat in the eighth inning vs UNLV (3/11)...struck out the side in his ASU debut against Purdue (2/27)...threw a scoreless third inning with one strikeout vs the Arizona Diamondbacks (3/3).

Year	avg	gp-gs	ab	r	h	2b	3b	hr	rbi	tb	slg%	bb	hbp	so	gdp	ob%	sf	sh	sb-att	t	ро	a	е	fld%
2015	.000	21-0	6	- 1	0	0	0	0	1	0	.000	0	0	3	0	.000	1	0	0-0		3	0	0	1.000
TOTAL	.000	21-0	6	1	0	0	0	0	1	0	.000	0	0	3	0	.000	1	0	0-0		3	0	0	1.000
Year	era	w-l	арр	gs	cg	sho	sv	ip	h		r e	bb	so so	2b	3b	hr		bf	bavg	wp	hbp	bk	sfa	sha
2015	era 4.15		app 6	gs 0	cg 0	sho 0/0	sv	4.1			r e	. bb		2b	3b			<u>bf</u> 21	.067	wp 2	hbp 2	bk 0	sfa 1	sha 0

Season Highs IP: 1.1, vs NMSU (3/31) K: 4, vs NMSU (3/31)

#4 Andrew Snow

2015: tallied a career-high three hits and scored a run at Cal (5/2)...went 2-for-4 with a RBI and tied his career-high with two runs scored vs. Tennessee Tech (4/26)...recorded a .400 batting average, a .700 slugging percentage and a .455 on-base percentage in the series at Washington (4/17-19), as he tallied four hits, including a double and his first career triple, and added three RBI and two runs scored. He drove in the go-ahead run with a two-out single in the 7th inning (4/18)...put together a 13-game hitting streak (March 21-April 13)...tallied a pair of two-hit games, both career highs, against Arizona (4/11, 4/12), including a 2-for-4 game with a run scored on 4/12...hit his first collegiate home run to break a tie in the 12th inning and added a career-best three RBI and two runs scored vs Utah (4/2)...picked up two RBI against Stanford (3/29), including his first career double...his first career run scored was the game-winning run in the eighth inning at Oregon (3/21)...delivered a bases-loaded, two-run single in the eighth inning to give ASU a three run lead heading into the final frame against Oregon State (3/15) in his second career start. knocked in a pair of RBI, the first of his career, and made his first career start at second base vs Purdue (2/27)...took over at second base in the eighth inning, and turned a double play and hit his first career single vs TCU (2/22)...made his first career appearance at second base and his first career at-bat vs. OK St (2/14).

Year	avg	gp-gs	ab	r	h	2b	3b	hr	rbi	tb	slg%	bb	hbp	so	gdp	ob%	sf	sh	sb-att	ро	а	е	fld%
2015	.333	34-27	96	16	32	5	1	1	18	42	.438	7	5	14	3	.400	2	6	1-4	46	75	4	.968
TOTAL	.333	34-27	96	16	32	5	1	1	18	42	.438	7	5	14	3	.400	2	6	1-4	46	75	4	.968

Season Highs Hits: 3, at Cal (5/2) Runs: 2, twice RBI: 3, at Utah (4/2) TB: 4, twice

#37 Colby Woodmansee

2015: notched six hits vs Tennessee Tech (4/24-26), including three hits and three RBI (4/24), and two hits, a RBI and scored a team-high three runs scored (4/26)...finished the series at Washington (4/17-19) with five hits, including three doubles and a home run, and set a career high with three walks in the series finale (4/19)...tied his career-highs in hits, runs and RBI vs Arizona (4/12) as he tallied four RBI, three hits and three runs scored...hit his third home run of the year, a two-run homer in the first inning, vs NMSU (3/31)...registered his fifth multi-RBI game with a sac fly and a RBI double vs Stanford (3/28)...went 2-for-4 and drove in the go-ahead run in the eighth inning to give ASU the series win at Oregon (3/21)...his two-out, two-run single in the seventh inning tied the game against Oregon State (3/15) and led to an eventual series-clinching win...reached base in the Devils' first 14 games of the season and secured a hit in 13 of the first 14..had two hits in four straight games (2/27-3/7)...went 2-for-4 with two runs scored, a RBI, and a double and a triple vs Long Beach (3/6)...scored a career-high three runs vs Purdue (2/27)...his two-out, two-run double, scored the go-ahead run and secured a career-high three hits vs Oklahoma (2/18)...hit a solo home run and scored two runs vs OK St (2/15)...hit a walk-off home run to LF in the bottom of the 10th inning vs OK St (2/13) and finished with two hits, two RBI and two runs scored.

Year	avg	gp-gs	ab	r	h	2b	3b	hr	rbi	tb	slg%	bb	hbp	so	gdp	ob%	sf	sh	sb-att	ро	a	е	fld
2014	.200	28-24	85	10	17	4	0	2	11	27	.318	6	2	22	2	.255	5	1	1-2	39	59	9	.91
2015	.320	44-44	178	30	57	13	1	4	34	84	.472	15	0	32	1	.365	4	0	1-3	57	119	8	.95
TOTAL	.281	72-68	263	40	74	17	1	6	45	111	.422	21	2	54	3	.329	9	1	2-5	96	178	17	.94

Season Highs Hits: 3, three times Runs: 3, three times RBI: 4, vs Arizona (4/12) TB: 6, twice

Career Highs Hits: 3, many Runs: 3, many RBI: 4, vs Arizona (4/12)

#14 RJ Ybarra

2015: registered four hits in seven at-bats vs Tennesee Tech (4/25-26), including a pinch-hit two-run homer (4/25) and two doubles (4/26)...recorded a two-run homer, his fourth home run, of the year, vs Stanford (3/29)...went 2-for-2 with a season-high two doubles, and drew three walks vs Stanford (3/27)...secured two hits in four straight games (2/27-3/7)...went a career best 4-for-4 at the plate with a pair of RBI and four runs scored vs Purdue (2/27)...fell a triple short of the cycle in back-to-back games vs TCU (2/21-22), including a three-home run in a win on 2/21...hit a solo home run, his first of the season, vs OK St (2/15)...hit go-ahead sacrifice fly vs OK St (2/14).

Year	avg	gp-gs	ab	r	h	2b	3b	hr	rbi	tb	slg%	bb	hbp	so	gdp	ob%	sf	sh	sb-att	ро	а	е	fld%
2013	.313	37-26	112	20	35	7	0	5	22	57	.509	5	5	28	2	.369	0	0	0-0	30	4	3	.919
2014	.273	55-50	198	20	54	10	1	4	47	78	.394	19	5	45	8	.342	6	0	1-1	57	8	3	.956
2015	.289	39-32	114	21	33	9	0	5	21	57	.500	18	1	24	5	.382	3	0	1-3	28	3	2	.939
TOTAL	.288	131-108	424	61	122	26	1	14	90	192	.453	42	11	97	15	.360	9	0	2-4	115	15	8	.942

Season Highs Hits: 4, vs Purdue (2/27) Runs: 4, vs Purdue (2/27) RBI: 3, vs TCU (2/21) TB: 7, twice

Career Highs Hits: 4, vs Purdue (2/27) Runs: 4, twice, last vs Purdue (2/27) RBI: 5, twice, last vs USC (4/5/14)

Five -Time NCAA Champions (1965, 1967, 1969, 1977, 1981) 🖞 22 College World Series Appearances 🖞 21 Conference Championships 120 All-Americans V 14 National Players of the Year V 8 College Baseball Hall of Fame Members